J	Ma	ath	Biol	ma	nus	scri	pt	No.	
(v	vill	be	inser	ted	by	the	ed	litor	١

# A Multi-Time-Scale Analysis of Chemical Reaction Networks : II. Stochastic Systems

2 Xingye Kan · Chang Hyeong Lee · Hans G. Othmer

4 December 5, 2015

Abstract We consider stochastic descriptions of chemical reaction networks in which there are both fast and slow reactions, and for which the time scales are widely separated. We develop a computational algorithm that produces the generator of the full chemical master equation for arbitrary systems, and show how to obtain a reduced equation that governs the evolution on the slow time scale. This is done by applying a state space decomposition to the full equation that leads to the reduced dynamics in terms of certain projections and the invariant distributions of the fast system. The rates or propensities of the reduced system are shown to be the rates of the slow reactions conditioned on the expectations of fast steps. We also show that the generator of the reduced system is a Markov generator, and we present an efficient stochastic simulation algorithm for the slow time scale dynamics. We illustrate the numerical accuracy of the approximation by simulating several examples. Graph-theoretic techniques are used throughout to describe the structure of the reaction network and the state-space transitions accessible under the dynamics.

Keywords Stochastic dynamics, reaction networks, graph theory, singular perturbation

### 16 1 Introduction and background

While singular perturbations techniques and the quasi-steady-state approximation (QSSA) have a long history of use in deterministic descriptions of chemical reaction kinetics (*cf.* Lee & Othmer (2009) for a review), it was apparently not applied to discrete stochastic descriptions of chemical kinetics until Janssen proposed a method for adiabatic elimination of fast variables in stochastic chemical reaction networks (Janssen 1989a;b). Janssen began with a master equation description and, using projection techniques related to volume expansions, obtained a reduced master equation and showed in some examples that an intermediate chemical species can be eliminated in a network if a reaction occurs much faster than the others. Moreover, he also gave examples in which the master equation cannot be reduced via these techniques (Janssen

Supported in part by NSF Grants DMS # 9517884 and 131974 and NIH Grant # GM 29123 to H. G. Othmer and by National Research Foundation of Korea (2014R1A1A2054976) to CH. Lee

All authors contributed equally to this work.

Xingye Kan School of Mathematics University of Minnesota Minneapolis, MN 55455 E-mail: xkan@umn.edu

E-mail: xkan@umn.edu

Chang Hyeong Lee

Ulsan National Institute of Science and Technology

Ulsan Metropolitan City 698-798

South Korea

E-mail: chlee@unist.ac.kr

· Hans G. Othmer

School of Mathematics, 270A Vincent Hall

University of Minnesota

Tel.: (612) 624-8325 Fax: (612) 626-2017

E-mail: othmer@math.umn.edu

11

12

13

15

16

20

22

23

24

25

26

27

29

31

33

35

36

37

38

42

51

52

1989b). It is sometimes assumed that the results of a deterministic reduction of a reaction network yields correct results for the stochastic description, but examples show that this is not correct (Thomas *et al.* 2011).

The Gillespie algorithm (Gillespie 2007) is the most widely-used algorithm for simulating stochastic reactions but it can be very inefficient when there are multiple time scales in the reaction dynamics. Stochastic simulation algorithms of multiscale reaction networks were developed more or less simultaneously by Haseltine and Rawlings (2002) and Rao and Arkin (2003). The former authors formulated the changes in the species numbers n in terms of extents  $\eta$  by defining  $n(t)=n(0)+\nu\mathcal{E}\eta(t)^1$ , and divided the reaction extents into those of slow reactions and fast reactions. Rao and Arkin (2003) divided the set of *species* into 'primary' (y) and 'intermediate or ephemeral' (z), and assumed two conditions on the conditional variable z|y, (i) the conditional variable z|y is Markovian and (ii) z|y is at quasi-steady-state on the slow time scale. However, the first assumption was not justified and one cannot classify species as slow and fast – rather it is reactions that are slow or fast and species can participate in both. Mastny *et al.* (2007) applied singular perturbation analysis to remove the QSS species for a number of model systems having small populations, and for networks where non-QSS species have large populations, they also utilized the  $\Omega$ -expansion to reduce the master equation. More recent work deals with the role played by the reduction on the level of noise in the solution (Srivastava *et al.* 2011).

Several others have proposed and implemented variations of these two approaches for hybrid simulations of stochastic systems. These include partitioning the system dynamically (Salis & Kaznessis 2005) and solving the fast reactions using an SDE approximation. The effective reaction rate expressions for Hill-type kinetics derived from singular perturbation analysis of the deterministic system of equations have been used in stochastic simulations and the results compared to simulations for the full system (Bundschuh et al. 2003). There is also a partitioning method based on the variance of species, which led to a hybrid method coupling deterministic (small variance) and stochastic (large variance) by Hellander and Lötstedt (2007). Goutsias showed that fast reactions can be eliminated when probabilities of slow reactions depend at mostly linearly on the states of fast reactions (Goutsias 2005). Utilizing the degree of advancement or extent, he followed Haseltine and Rawling's approach in order to separate variables into fast and slow variables. By utilizing a Taylor series expansion he showed that when the slow transition rates or propensity functions depend linearly on fast extents, the fast reaction kinetics of a stochastic biochemical system can be approximated by the conditional mean of extents for the fast kinetics. Although his approach is rigorous, it has some drawbacks. In many nonlinear systems, slow reactions depend nonlinearly on fast reactions. For example, if a slow reaction subsystem consists of bimolecular reactions with two different reactants which are affected by fast reactions, his method cannot be applied due to the nonlinear dependence of the slow reactions on fast reactions. Peles et al applied singular perturbation theory and finite state projection method to obtain an approximate master equation for certain linear reaction systems (Peles et al. 2006), where clusters of fast-transitioned states have been identified. A rigorous mathematical framework is lacking in their derivation, which we provide herein.

Computational methods have also been developed by many groups. Cao et al., (2005) proposed a slow scale stochastic simulation algorithm (SSA). They first identified fast and slow reaction channels and defined fast and slow species according as the species are changed by fast reactions or not. Assuming that the fast processes are stable, they approximated the propensity functions on a slow time scale, and showed that computation of the effective propensity functions requires first and second moments of the steady-state distribution of the partitioned fast reaction subsystem. They illustrated numerical results for a system with one independent fast species. Using a partitioning approach similar to that in Haseltine & Rawlings (2002), Rao & Arkin (2003), Cao et al. (2005), Chevalier and El-Samad (2009) derived evolution equations for both fast and slow reactions that led to an SSA with slow reaction trajectories in which the SSA is run until the first occurrence of a slow reaction. E et al. (2005) proposed a nested stochastic simulation algorithm with inner loops for the fast reactions and outer loops for the slow reactions. Strong convergence of the nested SSA has been proved recently by Huang and Liu (Huang & Liu 2014) and a speed up of the the algorithm is proposed by using the tau-leaping method as the inner solver. More recently, Kim et al (2014) investigated the validity of the stochastic QSSA, where the propensity functions resulted from their deterministic counterpart. Under the moment closure assumption, they have shown that the stochastic QSSA is accurate for a two-dimensional monostable system, if the deterministic QSS solution is not very sensitive. Goutsias and Jenkinson (2013) provide an excellent review article covering recently developed techniques on approximating and solving master equations for complex networks. Other recent papers include (Cotter 2015, Smith et al. 2015).

As described above, many computational results and some algorithms have been reported to date, but a rigorous analysis of stochastic reaction networks that involve multiple time scales based on singular perturbation has heretofore not been done. Preliminary work on this by one of the authors (Lee & Lui 2009) proposed a reduction method based on a singular perturbation analysis for networks with two or more time scales under the assumption that the sub-graph of fast steps in the network is strongly connected. Our objectives here are to develop a rigorous analytic framework for the reduction of general stochastic networks with two widely-separated time scales, to prove that the generator of the reduced system is Markovian, and to illustrate the numerical accuracy and speedup of the reduction method for several biological models.

<sup>&</sup>lt;sup>1</sup> The notation used is defined later.

## 2 The general formulation for reacting systems

#### 2.1 Deterministic evolution equations

To set notation for the stochastic analysis, we first recall some notation used in our previous analysis of deterministic systems (Lee & Othmer 2009), hereafter referred to as I. Further details can be found there.

Suppose that the reacting mixture contains the set  $\mathcal{M}$  of m chemical species  $\mathcal{M}_i$  that participate in a total of r reactions. Let  $\nu_{i\ell}$  be the stoichiometric coefficient of the  $i^{th}$  species in the  $\ell^{th}$  reaction. The  $\nu_{i\ell}$  are non-negative integers that represent the normalized molar proportions or stoichiometric coefficients of the species in a reaction. Each reaction is written in the form

$$\sum_{i}^{reac.} \nu_{i\ell}^{reac} \mathcal{M}_{i} \to \sum_{i}^{prod} \nu_{i\ell}^{prod} \mathcal{M}_{i} \qquad \ell = 1, \dots r,$$
(2.1)

where the sums are over reactants and products, respectively in the  $\ell^{th}$  reaction. In this formulation, the forward and reverse reaction of a reversible pair are considered separately, as two irreversible reactions. Once the reactants and products for each reaction are specified, the significant entities so far as the network topology is concerned are not the species themselves, but rather the linear combinations of species that appear as reactants or products in the various elementary steps. These linear combinations of species are complexes (Horn & Jackson 1972), and we suppose that there are p of them. A species may also be a complex as is the case for first-order reactions. Once the complexes are fixed, their composition is specified unambiguously, and we let  $\nu$  denote the  $m \times p$  matrix whose  $j^{th}$  column encodes the stoichiometric amounts of the species in the  $j^{th}$  complex.

The set of reactions gives rise to a directed graph  $\mathcal G$  as follows. Each complex is identified with a vertex  $V_j$  in  $\mathcal G$  and a directed edge  $E_\ell$  is introduced into  $\mathcal G$  for each reaction. The topology of  $\mathcal G$  is encoded in its vertex-edge *incidence matrix*  $\mathcal E$ , which is defined as follows.

$$\mathcal{E}_{j\ell} = \begin{cases} +1 & \text{if } E_\ell \text{ is incident at } V_j \text{ and is directed toward it} \\ -1 & \text{if } E_\ell \text{ is incident at } V_j \text{ and is directed away from it} \\ 0 & \text{otherwise} \end{cases} \tag{2.2}$$

Since there are p complexes and r reactions,  $\mathcal E$  has p rows and r columns, and every column has exactly one +1 and one -1. Each edge carries a nonnegative weight  $R_\ell(c)$  given by the intrinsic rate of the corresponding reaction. For example, the following table gives four classes of first-order reactions studied in Gadgil,  $et\ al.$ , (2005) and two additional bimolecular reaction types. For either type III or VI reactions there may also be different types of products, e.g.,  $A \to B + C$  may

Label	Type of reaction	Reaction	Rate
1	Production from a source	$\phi  o \mathcal{M}_i$	$k_i^s$
Ш	Degradation	$\mathcal{M}_i  o \phi$	$k_i^{d_1}n_i$
III	Conversion	$\mathcal{M}_j  ightarrow  u_i \mathcal{M}_i$	$k_{ij}^{con_1}n_j$
IV	Catalytic production from source	$\phi \xrightarrow{\mathcal{M}_j} \mathcal{M}_i$	$k_{ij}^{cat}n_j$
V	Bimolecular degradation	$\mathcal{M}_j + \mathcal{M}_k \to \phi$	$k_{jk}^{d_2} n_j n_k$
VI	Bimolecular conversion	$\mathcal{M}_j + \mathcal{M}_k  o  u_i \mathcal{M}_i$	$k_{ijk}^{con_2} n_j n_k$

**Table 1** The four classes of first-order reactions considered in (Gadgil *et al.* 2005) and two types of bimolecular reactions. The relationship between the deterministic and stochastic rates of these reactions are discussed later. Rates are given in terms of number of molecules (*n* will be introduced later).

represent the decomposition of a complex. Inclusion of such types poses no difficulties, but if such reactions are reversible we restrict the type to uni- or bimolecular reactions.

If at least one reaction of type I, II, IV, or V is present the stoichiometric matrix is

$$\nu = [I \mid \mathbf{0}]. \tag{2.3}$$

26

11

13

16

19

21

23

wherein the column of zeroes in the complex matrix represents the null complex  $\phi$ , which by definition contains no time-varying species. If the system is closed and the reactions are all first order

$$\nu = [I].$$

If all species are also complexes, which can occur when there are inputs  $(\emptyset \to \mathcal{M}_i)$ , outputs  $(\mathcal{M}_i \to \emptyset)$ , and first-order decay or conversion reactions  $(\mathcal{M}_i \to \mathcal{M}_i)$ , the stoichiometric matrix has the form

$$\nu = [ I \mid \nu_1 \mid \mathbf{0} ]. \tag{2.4}$$

wherein  $\nu_1$  defines the stoichiometry of the higher-order complexes. In this case the corresponding incidence matrix  $\mathcal{E}$  can be written as follows.

$$\mathcal{E} = [ \mathcal{E}_1 \mid \mathcal{E}_2 \mid \mathcal{E}_o ] \tag{2.5}$$

where  $\mathcal{E}_1$  represents first-order reactions,  $\mathcal{E}_2$  represents second-order reactions, and  $\mathcal{E}_o$  represents input and output steps, all of the appropriate dimensions. An alternate form of the complex and incidence matrices arises if the inputs or outputs are only of type I or II, for then the null complex  $\phi$  can be omitted from  $\nu$ , the  $\pm 1$ 's omitted from  $\mathcal{E}$ , and the inputs or outputs represented by a separate vector in the evolution equations given below. In either case the stoichiometry of the reactions and the topology of the network are easily encoded in  $\nu$  and  $\mathcal{E}$ , respectively.

In this notation the evolution of the composition of a reacting mixture is governed by

$$\frac{dc}{dt} = \nu \mathcal{E}R(c), \quad c(0) = c_0 \tag{2.6}$$

where the  $j^{th}$  column of  $\nu$  gives the composition of the  $j^{th}$  complex and  $R_\ell(c)$  is the rate of the  $\ell^{th}$  reaction, or equivalently, the flow on the  $\ell^{th}$  edge of  $\mathcal G$ . The matrix  $\hat \nu \equiv \nu \mathcal E$  is called the stoichiometric matrix when the composition of complexes and the topology of  $\mathcal G$  are not encoded separately, as we do here (Aris 1965). One can interpret the factored form in (2.6) as follows: the vector R gives the flows on edges due to reactions of the complexes, the incidence matrix maps this flow to the sum of all flows entering and leaving a given node (a complex), and the matrix  $\nu$  converts the net change in a complex to the appropriate change in the molecular species.

A component is a connected subgraph  $\mathcal{G}_1 \subset \mathcal{G}^0$  that is maximal with respect to the inclusion of edges, i.e., if  $\mathcal{G}_2$  is a connected subgraph and  $\mathcal{G}_1 \subset \mathcal{G}_2 \subset \mathcal{G}^0$ , then  $\mathcal{G}_1 = \mathcal{G}_2$ . An isolated vertex is a component and every vertex is contained in one and only one component. A directed graph  $\mathcal{G}$  is strongly connected if for every pair of vertices  $(V_i, V_j)$ ,  $V_i$  is reachable from  $V_j$  and vice-versa. Thus a directed graph is strongly connected if and only if there exists a closed, directed edge sequence that contains all the edges in the graph. A strongly-connected component of  $\mathcal{G}$  (a strong component or SCC for short) is a strongly-connected subgraph of a directed graph  $\mathcal{G}$  that is maximal with respect to inclusion of edges. An isolated vertex in a directed graph is a strong component, and every vertex is contained in one and only one component. Strong components in the directed graph  $\mathcal{G}$  are classified into three distinct types: sources, internal strong components and absorbing strong components. A source is a subgraph which has outgoing edges to other strong component in which edges from other strong components terminate and from which edges to other strong components originate. An absorbing strong component is a strong component from which no edges to other strong components originate. If  $\mathcal{G}$  has p vertices and q strong components then it is easily shown that the rank of  $\mathcal{E}$  is  $\rho(\mathcal{E}) = p - q$  (Chen 1971).

For ideal mass-action kinetics, which we consider here, the flow on the  $\ell^{th}$  edge, which originates at the  $j^{th}$  vertex, depends only on the species in the  $j^{th}$  complex, and the rate can be written as

$$R_{\ell}(c) = k_{\ell j} P_j(c)$$
 where  $P_j(c) = \prod_{i=1}^m (c_i)^{\nu_{ij}}$  (2.7)

for every reaction that involves the  $j^{th}$  complex as the reactant.<sup>2</sup> Thus the rate vector can be written

$$R(c) = \mathcal{K}P(c) \tag{2.8}$$

where  $\mathcal{K}$  is an  $r \times p$  matrix with  $k_{\ell j} > 0$  if and only if the  $\ell^{th}$  edge leaves the  $j^{th}$  vertex, and  $k_{\ell j} = 0$  otherwise. Since each row of  $\mathcal{K}$  has one and only one positive entry, we now denote the only positive entry in  $\ell^{th}$  row by  $k_{\ell}$ .

<sup>&</sup>lt;sup>2</sup> This form also includes non-ideal mass action rate laws, but the concentrations in (2.7) are then replaced by the activities of the species in the reactant complex, and as a result the flow on a edge may depend on all species in the system.

The topology of the underlying graph  $\mathcal G$  enters into  $\mathcal K$  as follows. Define the exit matrix  $\mathcal E_e$  of  $\mathcal G$  by replacing all 1's in  $\mathcal E$  by zeroes, and changing the sign of the resulting matrix. Let  $\hat K$  be the  $r \times r$  diagonal matrix with the  $k_\ell$ 's,  $\ell = 1, \ldots r$ , along the diagonal. Then it is easy to see that  $\mathcal K = \hat K \mathcal E_e^T$  and therefore

$$\frac{dc}{dt} = \nu \mathcal{E} \hat{K} \mathcal{E}_e^T P(c) \tag{2.9}$$

It follows from the definitions that (i) the  $(p,q)^{th}$  entry,  $p \neq q$ , of  $\mathcal{E}\hat{K}\mathcal{E}_e^T$  is nonzero (and positive) if and only if there is a directed edge  $(q,p) \in \mathcal{G}$ , (ii) each diagonal entry of  $\mathcal{E}\hat{K}\mathcal{E}_e^T$  is minus the sum of the k's for all edges that leave the  $j^{th}$  vertex, and (iii) the columns of  $\mathcal{E}\hat{K}\mathcal{E}_e^T$  all sum to zero, and so the rank of  $\mathcal{E}\hat{K}\mathcal{E}_e^T$  is  $\leq p-1$ .

If one separates the inputs, which are constants, one can write this as

$$\frac{dc}{dt} = \nu \mathcal{E} \hat{K} \mathcal{E}_e^T P(c) + \Phi, \tag{2.10}$$

where  $\Phi$  is the constant input and both  $\nu$  and  $\mathcal{E}$  are modified appropriately. Herein we use the evolution equations in the form (2.9) unless stated otherwise.

One can also describe the evolution of a reacting system in terms of the number of molecules present for each species. Let  $n=(n_1,n_2,\ldots,n_m)$  denote the discrete composition vector whose  $i^{th}$  component  $n_i$  is the number of molecules of species  $\mathcal{M}_i$  present in the volume V. This is related to the composition vector c by  $n=\mathcal{N}_AVc$ , where  $\mathcal{N}_A$  is Avagadro's number, and although the  $n_i$  take discrete values, they are regarded as continuous when large numbers are present. From (2.6) we obtain the deterministic evolution for n as

$$\frac{dn}{dt} = \nu \mathcal{E}\tilde{\mathcal{R}}(n) \tag{2.11}$$

where  $\tilde{\mathcal{R}}(n) \equiv \mathcal{N}_A V R(n/\mathcal{N}_A V)$ . In particular, for ideal mass-action kinetics

$$\tilde{\mathcal{R}}_{\ell}(n) = \mathcal{N}_A V k_{\ell} P_i(n/\mathcal{N}_A V) \tag{2.12}$$

$$= \mathcal{N}_A V k_\ell \prod_{i=1}^m \left(\frac{n_i}{\mathcal{N}_A V}\right)^{\nu_{ij}} = \frac{k_\ell}{(\mathcal{N}_A V)^{\sum_i \nu_{ij} - 1}} \prod_{i=1}^m (n_i)^{\nu_{ij}} = \hat{k}_\ell \prod_{i=1}^m (n_i)^{\nu_{ij}}.$$
 (2.13)

#### 2.2 Invariants of reaction networks

24

33

The kinematic invariants and the kinetic invariant manifolds in a deterministic description of reactions in a constant-volume system are discussed in detail in (Othmer 1979). In general the concentration space has the decomposition

$$\mathbf{R}_m = \mathcal{N}[(\nu \mathcal{E})^T] \oplus \mathcal{R}[\nu \mathcal{E}], \tag{2.14}$$

where  $\mathcal{N}(A)$  denotes the null space of A, and  $\mathcal{R}(A)$  denotes the range of A. The solution of (2.6), which defines a curve in  $\mathbf{R}_m$  through an initial point  $c_0$ , can be written

$$c(t) = c_0 + \nu \mathcal{E} \int_0^t R(c(\tau)) d\tau.$$

This shows that  $c(t)-c_0\in\mathcal{R}(\nu\mathcal{E})$ , and the intersection of the translate of  $\mathcal{R}(\nu\mathcal{E})$  by  $c_0$ , which formally is a coset of  $\mathcal{R}(\nu\mathcal{E})$  with the non-negative cone  $\mathbf{C}_m^+$  of  $\mathbf{R}_m$ , defines the reaction simplex  $\Omega(c_0)$ . While this terminology has a long history (Aris 1965),  $\Omega$  is a simplex in the mathematical sense only if the intersection of the coset with  $\mathbf{C}_m^+$  is compact, which occurs if and only if there is a vector  $y>0\in\mathcal{N}[(\nu\mathcal{E})^T]$  (Othmer 1979). This is only guaranteed in closed systems, where the total mass is conserved and y comprises the molecular weights of the species, and therefore in general we should call  $\Omega$  the kinetic manifold, but we retain the standard terminology.

First suppose that the system is closed – the case of an open system is discussed later. A vector  $a \in \mathbf{R}_m$  defines an invariant linear combination of concentrations if

$$\langle a, \nu \mathcal{E}R(c) \rangle = 0, \tag{2.15}$$

and these are called kinematic invariants if  $a \in \mathcal{N}[(\nu \mathcal{E})^T]$  (Othmer 1979). The following important properties of these invariants are proven in (Lee & Othmer 2009).

**P1** One can choose a basis for  $\mathcal{N}[(\nu \mathcal{E})]^T$  of vectors with integer entries.

P2 If the reaction simplex  $\Omega(c_0)$  is compact, then there is a basis for  $\mathcal{N}[(\nu\mathcal{E})^T]$  for which all basis vectors have nonnegative integer entries.

If the reactions are partitioned into subsets of fast and slow steps we can write

$$\nu \mathcal{E} = \nu \left[ \mathcal{E}^f \mid \mathcal{E}^s \right] \tag{2.16}$$

and it follows that any invariant of the full system is simultaneously an invariant of the fast and slow systems. We assume throughout that the slow and fast reactions are independent, and therefore  $\mathcal{R}(\nu\mathcal{E}) = \mathcal{R}(\nu\mathcal{E}^f) \cup \mathcal{R}(\nu\mathcal{E}^s)$ . Furthermore, one has that

$$\mathcal{R}[\nu \mathcal{E}^{(f,s)}] \subseteq \mathcal{R}[\nu \mathcal{E}] \tag{2.17}$$

$$\mathcal{N}[(\nu \mathcal{E})^T] \subseteq \mathcal{N}[(\nu \mathcal{E}^{(f,s)})^T]. \tag{2.18}$$

that the ranges of the slow and fast subsets are no larger than that of the full system, and the corresponding null spaces are no smaller, but the properties **P1**, **P2** of the full system do not necessarily carry over to the subsystems. However, it follows from (2.18) that one can define a map  $P^f: \mathbf{R}_m \to \mathbf{R}_{m-r_f}$  (where  $r_f = \dim \mathcal{R}[\nu \mathcal{E}^f]$ ) for the fast subsystem that represents a vector in  $\mathcal{N}[(\nu \mathcal{E}^f)^T]$  in terms of intrinsic coordinates on  $\mathcal{N}[(\nu \mathcal{E}^f)^T]$ . The associated matrix  $\mathcal{P}^f$  has rows given by basis vectors with integer components of  $\mathcal{N}[(\nu \mathcal{E}^f)^T]$ . It follows that the reaction simplex for the fast subsystem is given by

$$\Omega_f(c_0) \equiv \{c : c \in c_0 + \mathcal{R}[\nu \mathcal{E}^f]\} \cap \bar{\mathbf{R}}_m^+ = \{c : \mathcal{P}^f c = \mathcal{P}^f c_0 \equiv \tilde{c} \in \mathbf{R}_{m-r_f}\} \cap \bar{\mathbf{R}}_m^+.$$

Here  $ilde{c}$  represents a conserved quantity for the fast subsystem, but it may vary as slow reactions occur.

If the system is open then one can regard the effect of inputs and outputs as moving the dynamics between simplexes of fixed mass, as dictated by the evolution equations given at (2.9). This point of view will be useful in the stochastic formulation.

## 9 3 The stochastic formulation

## 3.1 The master equation

17

25

In a stochastic description the number of molecules of a species is too small to be treated as a continuous variable – they are random variables. We define  $N(t)=(n_1(t),n_2(t),\ldots,n_m(t))$ , where  $n_i(t)$  is as before, but now N(t) is a random vector. Under the assumption that the process is Markovian, which is appropriate if all the relevant species are taken into account, the evolution of N(t) is governed by a continuous-time Markov process with discrete states, and we denote the probability that  $\{N(t)=n\}$  by P(n,t). The governing equation for the evolution of P(n,t) is called the chemical master equation, and is given as

$$\frac{d}{dt}P(n,t) = \sum_{\ell} \mathcal{R}_{\ell}(n - \nu \mathcal{E}_{(\ell)}) \cdot P(n - \nu \mathcal{E}_{(\ell)}, t) - \sum_{\ell} \mathcal{R}_{\ell}(n) \cdot P(n,t)$$
(3.1)

where  $\mathcal{E}_{(\ell)}$ , the  $\ell^{th}$  column of  $\mathcal{E}$ , denotes  $\ell^{th}$  reaction and the stochastic rates have the form

$$\mathcal{R}_{\ell} = c_{\ell} h_{j(\ell)}(n). \tag{3.2}$$

Here  $c_\ell$  is the probability per unit time that the molecular species in the  $j^{th}$  complex reacts,  $j(\ell)$  denotes the reactant complex for the  $\ell^{th}$  reaction, and  $h_{j(\ell)}(n)$  is the number of independent combinations of the molecular components in this complex (Gadgil *et al.* 2005). One sees in (3.1) how the reaction graph  $\mathcal G$  determines the state transition graph  $\mathcal G_s$  that defines the steps in the master equation.

In the stochastic analysis all reactions are assumed to follow mass-action kinetics, and thus  $c_{\ell} = \hat{k}_{\ell}$ , and the combinatorial coefficient is given by <sup>3</sup>

$$h_{j(\ell)} = \prod_{i} \binom{n_i}{\nu_{ij(\ell)}}.$$
(3.3)

If  $u_{ij(\ell)} = 1$  the stochastic rate reduces to (2.13) but for a bimolecular reaction the rate of a step in the stochastic framework is always smaller than in the deterministic framework.

<sup>&</sup>lt;sup>3</sup> This formulation applies only to ideal solutions – in nonideal solutions the number of molecules must be replaced by an appropriate measure of its activity in the solution. In particular, this involves a suitable description of diffusion when the solution is not ideal (Othmer 1976, Schnell & Turner 2004).

The master equation (3.1) can be expressed more explicitly for unimolecular and bimolecular mass action kinetic mechanisms. The general form for the uni- and bimolecular molecular reactions given in Table 1 is

$$\begin{split} \frac{dP(n,t)}{dt} &= \sum_{i=1}^{s} \left[ K_{ii}^{s} (S_{i}^{-1} - 1) P(n,t) + \sum_{j=1}^{s} \left( K_{ij}^{con_{1}} (S_{i}^{-\nu_{i}} S_{j}^{+1} - 1) + K_{ij}^{cat} (S_{i}^{-1} - 1) + K_{ii}^{d1} (S_{i}^{+1} - 1) + K_{ii}^{d2} (S_{i}^{-\nu_{i}} S_{j}^{+1} S_{k}^{+1} - 1) + K_{jk}^{d2} (S_{j}^{+1} S_{k}^{+1} - 1) \right) n_{k} \right) (n_{j} P(n,t)) \right]. \end{split}$$

- where  $\mathcal{S}_i^k$  is the shift operator that increases the  $i^{th}$  component of n by an integer amount k, and  $S_i^k(n_iP(n,t)) = S_i^k n_i \cdot P(S_i^k n,t)$ . In this expression the matrices  $K^s, K^{d1}, K^{cat}, K^{d2}, K^{con_1}$ , and  $K^{con_2}$  correspond to the six types of reactions given in Table 1.
- A compact representation of (3.1) is obtained by defining an ordering of the accessible states, of which we first assume there finitely many  $(n_s)$  in number and which lie in the non-negative cone  $\mathbf{C}_m^+ \subset \mathbf{R}_{n_s}^{-4}$ . The evolution of the vector p(t) of
- 6 the probabilities of these states is governed by the matrix Kolmogorov equation

$$\frac{dp(t)}{dt} = Kp(t),\tag{3.4}$$

where K is the matrix of transition rates between the states, the entries of which are defined as follows. Let  $n^i=(n^i_1,n^i_2,\ldots,n^i_m)$  and  $n^j=(n^j_1,n^j_2,\ldots,n^j_m)$  denote the  $i^{th}$  and  $j^{th}$  states of the system and denote the  $i^{th}$  and  $j^{th}$  entries of the vector p as  $p_i=P(n^i,t)$  and  $p_j=P(n^j,t)$ , resp. Then the  $(i,j)^{th}$  entry of K is given by

$$K_{ij} = \begin{cases} \mathcal{R}_{\ell}(n^j) & \text{if } n^i = n^j + \nu \mathcal{E}_{(\ell)} \text{ for some } \ell = 1, \dots, r \\ 0 & \text{otherwise} \end{cases}$$
 (3.5)

and the following pseudo-code shows how to generate K and the corresponding state transition graph  $\mathcal{G}_s$  for any reacting system. By starting with a given initial state vector, the algorithm checks all the reactions and adds resulting new state

<sup>&</sup>lt;sup>4</sup> The case in which there are infinitely many states will be discussed in Section 3.2.

vectors into state space while updating the transition matrix, and then repeats the same procedure on the newly added state vector until no new state vector can be added.

```
Data: initial state vector V_1 and reactions \{R_\ell\}_{\ell=1}^r
Result: transition matrix K_{n_s \times n_s}
Initialization: set current state index C_s = 1, set accessible state vector space \{V\} to be \{V_1\}, set accessible state vector space size n_s = 1,
set transition rate matrix K to be \{0\};
while current state index \leq n_s do
     set current reaction index to one: C_r = 1:
     while current reaction < r do
           check if current reaction R_C reacts from current state V_C;
          if True then
                get current state index: source \leftarrow C_s;
                get target state V_T = V_C + \nu \mathcal{E}_{(C_r)};
                check if target state V_T is already in \{V\};
                if True then
                      get the index i of the state in \{V\} that is equal to V_T;
                      check if K_{i,source} = 0;
                     if True then
                           update K_{i,source};
                      end
                end
                else
                      add V_T to \{V\}: V_{n_s} \leftarrow V_T;
                     increase accessible state space size by one: n_s \leftarrow n_s + 1;
                      update K_{n_s,source};
           increase current reaction index by one: C_r \leftarrow C_r + 1;
     end
     increase current state index by one: C_s \leftarrow C_s + 1;
update diagonal entries K_{jj} = -\sum_{i=1, i \neq j}^{n_s} K_{ij}.
```

**Algorithm 1:** An algorithm for generating the transition matrix K for a chemical reaction network

Off-diagonal elements in the  $i^{th}$  row of K are transition rates at which source states reach state i in one step, whereas off-diagonal elements in the  $i^{th}$  column represent the rates at which the  $i^{th}$  state reaches its target states in one reaction. Since only uni- and bimolecular reactions are realistic, the states that reach the current state in one step (the sources) differ from the current state by at most two molecules, but those that can be reached in one step (the targets) may involve more than two. Under certain orderings K has a narrow bandwidth when the number of states  $n_s$  is small, but expands with increasing  $n_s$ . The number  $n_s$  grows combinatorially with the number of molecules – when there are m species and a total of  $N_0$  molecules

$$n_s = \binom{N_0 + m - 1}{m - 1}.$$

If, for example, there are 4 species and 50 molecules, the number of states is 23,426. In any case, if all reactive states are accounted for the matrix K is the generator of a Markov chain (Norris 1998), *i.e.*  $\sum_i K_{ij} = 0$  for each  $j, K_{ij} \geq 0$  for each  $j \neq i$ , and the vector  $\mathbf{1}^T \equiv (1,1,\ldots,1)^T$  of length equal to  $n_s$  is in  $\mathcal{N}(K^T)$ .

The formal solution of (3.4) is

13

15

$$p(t) = e^{Kt}p(0),$$

but there are well-known difficulties in computing the exponential if the state space is large, and various approximate methods have been used (Kazeev *et al.* 2014, Menz *et al.* 2012, Deuflhard *et al.* 2008). An alternate approach is to do direct stochastic simulations, using the Gillespie algorithm or one of its many variants. However the computational time can be extremely long if there are many species or the system is spatially distributed (Hu *et al.* 2013), and thus it is advantageous to reduce the system if possible.

Reduction of deterministic systems is frequently done by taking advantage of the presence of multiple time scales in the evolution, and reducing the number of variables by invoking the QSSH, as was done in (Lee & Othmer 2009). In the stochastic system one can determine whether a reaction is fast or not according to the magnitude of the transition rate of a reaction, the so-called propensity function in the chemical literature. A larger transition rate implies that the corresponding step occurs more frequently, but since the transition rate of a reaction depends on the numbers of reactant molecules as well as the rate constant of the reaction, a reaction that is fast in the interior of  $\mathbf{C}_m^+$  may be slow near the boundary of the

cone. The following example shows that a reaction with a large rate constant may have to be considered as a slow reaction.

#### **Example 1** Consider the following reaction network

$$A \stackrel{k_1}{\underset{k_{-1}}{\longleftarrow}} B$$

If  $k_1=0.01$ ,  $k_{-1}=0.1$ , and initially  $n_A(0)=100$ ,  $n_B(0)=1$ , then the rate of  $A\to B$  is  $k_1n_A(0)=1$ , and from  $B\to A$  is  $k_{-1}n_B(0)=0.1$ . Thus even though  $k_1< k_{-1}$ , initially  $A\to B$  is fast compared with  $B\to A$ . Of course when A is small  $k_1n_A(t)< k_{-1}n_B(t)$ , and which is fast and which is slow is interchanged.

This issue must be addressed on a case-by-case basis, but here we simply assume that all steps can be identified as occurring on either an  $O(\frac{1}{\epsilon})$  scale or on an O(1) scale a priori. Since we consider a small system with small numbers of molecular species involved in at most second-order reactions, the separation assumption can be justified by stipulating that

$$k_f pprox O(rac{1}{\epsilon}) ext{ and } N_0^2 k_s pprox O(1),$$

where  $N_0$  is the maximum number of molecules of reactants involved in slow reactions and  $k_f$  and  $k_s$  are characteristic rate constants of fast and slow reactions, respectively. Thus we can rewrite the matrix K as

$$K = \frac{1}{\epsilon} K^f + K^s,$$

where  $K^f$  and  $K^s$  are the fast and slow transition matrices whose entries are the transition rates of fast and slow reactions, respectively. Then on the O(1) timescale (3.4) can be written

$$\frac{dp(t)}{dt} = (\frac{1}{\epsilon}K^f + K^s)p(t). \tag{3.6}$$

As before, conservation of probability must be satisfied, but now it must hold separately on the slow and fast scales, *i.e.*,  $\mathbf{1}^T \in \mathcal{N}((K^f)^T)$  and  $\mathcal{N}((K^s)^T)$ . Thus both the transition rate matrices  $K^s$  and  $K^f$  for slow and fast reactions are generators of Markov chains. As we see later, the sub-graphs  $\mathcal{G}^f_s$  and  $\mathcal{G}^s_s$  of  $\mathcal{G}_s$  associated with the fast and slow reactions may have several disjoint connected components when considered as undirected graphs. These need not be strong components of  $\mathcal{G}_s$ .

Equation (3.6) is written on a slow time, but on the fast timescale  $\tau=t/\epsilon$  it reads

$$\frac{dp(t)}{d\tau} = (K^f + \epsilon K^s)p(t) \tag{3.7}$$

and from this one sees that the slow reactions act as a perturbation of the fast reactions on this scale. It follows that the perturbation can only have an effect on the dynamics represented by the eigenvector(s) corresponding to the zero eigenvalue of  $K^f$ , and this will be exploited later.

# 3.2 Conditions under which the state space is bounded

15

A number of technical issues have to be discussed before proceeding further. Firstly, it is easy to see that the positive cone of  ${\bf Z}^m$  is invariant, which therefore preserves non-negativity of the probabilities. Furthermore, if the reaction simplex is compact there are only finitely many states in the system, and the generator of the Markov chain is a finite matrix. In that case the invariant distribution is well-defined and, given certain additional properties discussed later, it is unique. When the state space has infinitely many points the generator is an infinite matrix, and in fact, is unbounded as an operator on  $l_{\infty}^{5}$  because the entries of K depend on n. In this case little is known in general about its spectral properties and invariant measure(s). This is in contrast with random walks on homogeneous lattices, where the generator is bounded even if the state space is infinite. Moreover, the fact that the corresponding deterministic description has a compact invariant set is of no import in the stochastic description, since large deviations from the mean dynamics are possible. However, as the following example shows, the probabilities of very large numbers may in general be very small under suitable conditions.

<sup>&</sup>lt;sup>5</sup> A vector space whose elements are infinite sequences of real numbers.

**Example 2** Consider the simple process  $\phi \xrightarrow{k_1} A \xrightarrow{k_2} \phi$ , where as usual,  $\phi$  represents a source and sink, and let  $p_n(t)$  be the probability of having n molecules of A in the system at time t. Then one can show that the generating function

$$G(s,t) = \sum_{n=0}^{\infty} s^n p_n(t)$$

satisfies

$$\frac{\partial G}{\partial t} + k_2(s-1)\frac{\partial G}{\partial s} = k_1(s-1)G.$$

The solution of this for the initial condition  $p_1(0) = 1, p_n(0) = 0$  otherwise, is

$$G(s,t) = \left(1 + (s-1)e^{-k_2t}\right) \cdot exp\left(\frac{k_1}{k_2}(s-1)(1 - e^{-k_2t})\right)$$

and from this one finds, by expanding this as a series in s, that

$$p_n(t) = \frac{1}{k_2 n!} \left( \frac{k_1}{k_2} \right)^{n-1} \left( 1 - e^{-k_2 t} \right)^{n-1} \left( k_1 (1 - e^{-k_2 t})^2 + k_2 n e^{-k_2 t} \right) \cdot exp\left( -\frac{k_1}{k_2} (1 - e^{-k_2 t}) \right)$$
(3.8)

Therefore the stationary distribution is

$$\lim_{t \to \infty} p_n(t) = \frac{1}{n!} \left(\frac{k_1}{k_2}\right)^n exp\left(-\frac{k_1}{k_2}\right),\,$$

which is a Poisson distribution with parameter  $k_1/k_2$ . Thus  $p_n(t)$  is non-zero for arbitrarily large n in both the transient and stationary distributions, but it decays rapidly with n. For example, if  $k_1/k_2 \sim O(1)$  and n=25,  $p_n \sim O(10^{-25})$  in the stationary distribution. Even if the stationary mean  $k_1/k_2 \sim O(10)$ ,  $p_n \leq 10^{-20}$  for  $n \geq \infty 50$  (one must always choose n greater than the mean in order that  $p_k < p_n$  for k > n).

While this is only a heuristic justification for truncating the state space to a box of the form  $H^m_{i=1}[0,M_i]$ , we shall do this in the remainder of the paper. One could formalize the truncation by modifying the dynamics so as to make all states that lie in the positive cone and outside the box transient, and then restricting the initial data to lie in the box. Further work on the validity of this truncation is needed, but in any case the following results apply rigorously to closed systems and those systems whose inputs are terminated when the total number of the molecules being input reaches a pre-determined level, as in the following example.

**Example 3** Consider a triangular system in which there is a input of one species, as shown below.

$$\phi \xrightarrow{k_0} A \xrightarrow{k_1} B \xrightarrow{k_3} C \xrightarrow{k_5} A.$$

If the initial state is  $(n_A(0), n_B(0), n_C(0)) = (0, 0, 0)$  this defines the initial simplex by  $n_A(0) + n_B(0) + n_C(0)$ . Whenever a molecule of A is added the simplex shifts upward by one unit in the first octant. To insure that the simplex remains bounded we simply turn off the input  $\phi$  when the number of species A achieves a certain threshold, say,  $N_A$ . At this moment  $t = t^*$ , we also observe the molecular number of species B and C, which are  $n_B(t^*), n_C(t^*)$ , and the system evolves on this reaction simplex thereafter, since the system is closed thereafter.

In general we shall assume that the inputs and outputs occur in the slow dynamics, and thus the fast reactions occur on a fixed finite simplex. The inputs and outputs can move the system 'up' and 'down' in the positive cone, but we assume that this occurs on the slow time scale and if the total inputs are controlled the state space will remain bounded.

## 3.3 The role of invariants

21

Any conservation condition that applies to a system defined in terms of concentrations applies when the system is defined in terms of numbers, and therefore the invariants that characterize (2.6) apply in the stochastic framework as well. In particular, the definition of a kinetic manifold  $\Omega_f$  for the fast subsystem, in which the slow variable  $\tilde{c}$  is invariant, carries over with only minor modification. Since the state space is discrete in a stochastic description, only the set of integer points in a reaction simplex  $\Omega$  are relevant, and we call the subset of integer points in  $\Omega$  the discrete reaction simplex and denote it by  $\mathcal{L}$ .

For any  $c \in \Omega(c_0)$ , we can write  $c = c_0 + \nu \mathcal{E} \eta \ge 0$ , where  $\eta$  is the extent, and therefore

$$n = \mathcal{N}_A V c = \mathcal{N}_A V c_0 + \mathcal{N}_A V \nu \mathcal{E} \eta \in \Omega(\mathcal{N}_A V c_0) =: \Omega(n_0).$$

Since n lies in  $\overline{\mathbf{Z}_m^+}$ , which is the closure of the set  $\mathbf{Z}_m^+$  of m-dimensional vectors with positive integer entries, it follows that the set of all integer points in the reaction simplex is given

$$\mathcal{L}(n_0) \equiv \Omega(n_0) \cap \overline{\mathbf{Z}_m^+}$$

- and we call this the (full) discrete reaction simplex through  $n_0$ . Analytically, a discrete simplex  $\mathcal{L}(n_0)$  is defined as a coset
- of  $\mathcal{R}(\nu\mathcal{E})$ , and it can be generated numerically using Algorithm 1. To illustrate this, consider the following reaction network
- 3 for an open system.

# Example 4 Consider the network

$$\phi \to A \rightleftharpoons B \to \phi$$
.

where the input and output reactions are slow steps. One finds that

$$\mathcal{R}(\nu\mathcal{E}) \cap \overline{\mathbf{Z}_{2}^{+}} = span\left\{ \begin{pmatrix} -1\\0 \end{pmatrix} \begin{pmatrix} 0\\1 \end{pmatrix} \right\} \cap \overline{\mathbf{Z}_{2}^{+}}$$

- which is  $\overline{{f Z}_2^+}$  . If we start with the initial state (1,0), and stop the input reaction once one molecule of A is added from the
- source, as described in Section 3.2, we can generate the full discrete reaction simplex as the set of all points denoted '•
- 6 Figure 3.1(a).

Since the inputs and outputs occur on the slow time scale, these reactions are denoted by red arrows in Figure 3.1 (b), and the remaining reactions are in fast components (green arrows). There are two distinct fast (absorbing) strong components, as shown in Figure 3.1(b), defined as  $\mathcal{L}_1^f = \{(1,0),(0,1)\}$  and  $\mathcal{L}_2^f = \{(2,0),(1,1),(0,2)\}$ . Since  $\mathcal{R}(\nu\mathcal{E}^f) = span\{[-1 \ 1]^T\}$ ,  $\mathcal{N}[(\nu\mathcal{E}^f)^T] = span\{[1 \ 1]\}$ , we can identify each fast simplex uniquely by

$$\tilde{n} = A^f n = \begin{bmatrix} 1 & 1 \end{bmatrix} \begin{bmatrix} n_1 \\ n_2 \end{bmatrix} = [n_1 + n_2],$$

- where  $n_1(n_2)$  denotes the number of molecules of species A (B). The rows of the matrix  $A^f$  comprise a basis for
- $_{8}$   $\mathcal{N}[(
  u\mathcal{E}^{f})^{T}]$ , and thus  $\mathcal{L}_{1}^{f}$  is defined by  $ilde{n}=1$ , and  $\mathcal{L}_{2}^{f}$  by  $ilde{n}=2$ . In this simple example, we can interpret  $ilde{n}$  as the
- total mass, which is conserved by the fast reactions.

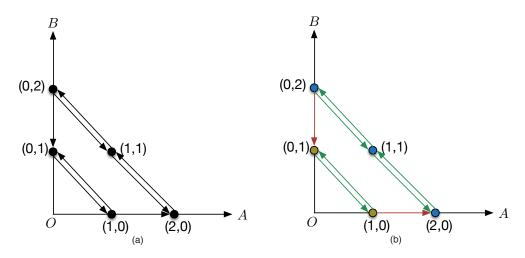


Fig. 3.1 (a) The full discrete reaction simplex; (b) two fast discrete reaction simplexes distinguished by yellow and blue colors.

To define fast simplexes in general we consider only fast reactions, and first identify all distinct absorbing strong components in  $\mathcal{G}_s^f$ . Then, working backwards, we identify the sources and internal strong components that feed into an absorbing

- component. This identifies a sub-graph of  $\mathcal{G}_s$  comprised of an absorbing strong component and its 'feeders', and leads to the following definition of a fast simplex.
- Definition 5 A fast discrete reaction simplex  $\mathcal{L}^f$  is the set of vertices in an absorbing strong component and its predecessor sources and internal strong components.

#### Remark 6

11

12

13

14

17

20

 A fast simplex is uniquely determined by its absorbing strong component. Each fast simplex is characterized by the invariants of the fast dynamics. These are

$$\tilde{n} = A^f n \tag{3.9}$$

where the rows of the matrix  $A^f$  comprise a basis for  $\mathcal{N}[(\nu \mathcal{E}^f)^T]$ .

- 2. The invariant distribution of the fast dynamics on a given fast simplex is non-zero only for the states in the corresponding absorbing component.
- 3. Both source components and internal strong components may belong to more than one fast simplex, as is exemplified by a reaction network with a binary tree structure. In such a network the root belongs to all fast simplexes and internal nodes at the  $k^{th}$  level belong to  $2^{n-k}$  simplexes, where n is the depth of the tree.
- 4. If there are no slow reactions in the network there is only one fast simplex, and this case is not of interest here.
- 5. In general the disjoint union of all fast simplexes is the full fast simplex, i.e.

$$\dot{\cup} \mathcal{L}^f \equiv \Omega^f(n_0) \cap \overline{\mathbf{Z}_m^+}.$$

Although the following reaction network due to Wilhelm (2009) involves unrealistic trimolecular steps, we use it to illustrate how to define the fast simplexes when the fast subgraph  $\mathcal{G}_s^f$  has multiple absorbing components whose predecessors are not disjoint.

#### 9 Example 7

$$S + 2X \xrightarrow{k_1} 3X$$

$$3X \xrightarrow{k_2} 2X + P$$

$$X \xrightarrow{k_3} P$$

The species are S, X, P, and the complexes: S+2X, 3X, 2X+P, X, P are labeled 1-5 in this order. Then the matrices  $\nu$ ,  $\mathcal E$  and  $\nu\mathcal E$  are as follows.

$$\nu = \begin{bmatrix} 1 & 0 & 0 & 0 & 0 \\ 2 & 3 & 2 & 1 & 0 \\ 0 & 0 & 1 & 0 & 1 \end{bmatrix} \quad \mathcal{E} = \begin{bmatrix} -1 & 0 & 0 \\ 1 & -1 & 0 \\ 0 & 1 & 0 \\ 0 & 0 & -1 \\ 0 & 0 & 1 \end{bmatrix} \quad \nu \mathcal{E} = \begin{bmatrix} -1 & 0 & 0 \\ 1 & -1 & -1 \\ 0 & 1 & 1 \end{bmatrix}.$$

It follows that  $\rho(\mathcal{E})=3$ ,  $\rho(\nu\mathcal{E})=2$ , and the deficiency, which is defined as  $\delta=\rho(\mathcal{E})-\rho(\nu\mathcal{E})=1$ . Clearly S+X+P is a constant and equivalently,  $\mathcal{N}[(\nu\mathcal{E})^T]=span\left((1,1,1)^T\right)$ . If we set the initial state as  $(n_S(0),n_X(0),n_P(0))=(1,2,0)$ , then the possible transitions in the system are as shown in Figure 3.2(a).

Assume that only the second reaction is slow and the others are fast. Considering only the fast transitions indicated by green directed edges, it is clear that the resulting  $\mathcal{G}_s^f$  has the two absorbing strong components (1,0,2) and (0,0,3) because there are two possible exit steps from the node (1,2,0), one with rate  $k_1$ , the other with rate  $k_3$ . The two fast simplexes are

$$\begin{split} \mathcal{L}_1^f = & \{(1,2,0), (1,1,1), (1,0,2)\} \\ \mathcal{L}_2^f = & \{(1,2,0), (0,3,0), (0,2,1), (0,1,2), (0,0,3)\} \end{split}$$

as shown in Figure 3.2(b) & (c). Figuratively, and also in the language of graph theory, the simplexes are branches of the tree that defines the full simplex in Figure 3.2(a).  $\mathcal{L}_1^f$  lies on the coset of  $\mathcal{R}(\nu\mathcal{E}^{f_1}) = span\{[0 \ -1 \ 1]^T\}$ , thus  $\mathcal{N}[(\nu\mathcal{E}^{f_1})^T] = span\{[1 \ 0 \ 0], [0 \ 1 \ 1]\}$ , and  $\mathcal{L}_1^f$  is identified by  $\tilde{n}_1 = (1,2)$ .  $\mathcal{L}_2^f$  lies on the coset of  $\mathcal{R}(\nu\mathcal{E}^{f_2}) = span\{[-1 \ 1 \ 0]^T, [0 \ -1 \ 1]^T\}$ , thus  $\mathcal{N}[(\nu\mathcal{E}^{f_2})^T] = span\{[1 \ 1 \ 1]\}$ , and  $\mathcal{L}_2^f$  is identified by  $\tilde{n}_2 = 3$ .

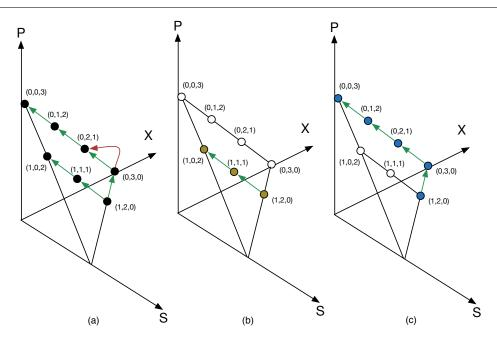


Fig. 3.2 Example 7: (a) The full discrete reaction simplex(black circles); (b) & (c) the fast simplexes.

In general a component of the reaction graph may have more than one absorbing component and more than one fast simplex, as in the foregoing example. To determine them in general one must first identify the number of strong components and their type in every component graph  $\mathcal{G}_{\alpha} \subset \mathcal{G}$ . Since no vertex in a source is reachable from any vertex outside its component and no vertex in a sink is reachable from a vertex in any other sink, the relationship of reachability defines a partial order on the strong components of  $\mathcal{G}_{\alpha}$ . This in turn leads to the acyclic skeleton  $\overset{\circ}{\mathcal{G}}_{\alpha}$  of  $\mathcal{G}_{\alpha}$ , which is defined as follows. Associate a vertex  $\overset{\circ}{V_j}$  with each strong component of  $\mathcal{G}_{\alpha}$ , and introduce a directed edge from  $\overset{\circ}{V_i}$  to  $\overset{\circ}{V_j}$  if and only if one (and hence every) vertex in  $V_{\alpha j}$  is reachable from  $V_{\alpha i}$ .  $\overset{\circ}{\mathcal{G}}_{\alpha}$  is connected since  $\mathcal{G}_{\alpha}$  is connected, but it is acyclic; in fact, it is a directed tree. One of two cases obtains: either  $\overset{\circ}{\mathcal{G}}_{\alpha}$  consists of a single vertex and no edges, which occurs when  $\mathcal{G}_{\alpha}$  consists of one strong component, or it has at least one vertex of in-degree zero and at least one vertex of out-degree zero. One can relabel the strong components if necessary, and write the adjacency matrix of  $\overset{\circ}{\mathcal{G}}_{\alpha}$  in the form

where the x's represent blocks that may be non-zero. The diagonal blocks are square matrices of dimensions equal to the number of sources, the number of internal strong components, and the number of sinks, respectively. The vertices corresponding to internal strong components can always be ordered so that the central block is lower triangular, since the strong components are maximal with respect to inclusion of edges. The number of sinks or absorbing strong components is the number of zero columns of A.

# 4 The reduction of a master equation with two time scales

4.1 The splitting of the evolution equations

19 In this section we show how to obtain the lowest-order approximation to the slow dynamics for a system that is described by

$$\frac{dp}{dt} = (\frac{1}{\epsilon}K^f + K^s)p. \tag{4.1}$$

on the O(1) timescale and by

$$\frac{dp}{d\tau} = (K^f + \epsilon K^s)p \tag{4.2}$$

on the fast time scale  $\tau = t/\epsilon$ .

By a suitable ordering of the states we can write the fast transition matrix  $K^f$  as a block diagonal matrix

$$K^{f} = \begin{bmatrix} K_{1}^{f} & & & & \\ & K_{2}^{f} & & & \\ & & K_{3}^{f} & & \\ & & & \ddots & \\ & & & K_{l-1}^{f} & \\ & & & & K_{l}^{f} \end{bmatrix}$$
(4.3)

- wherein the number of blocks is equal to the number of fast components in the state transition graph  $\mathcal{G}_s^f$  of the fast reactions. We show later in Theorem 11 that each block has zero as a semisimple eigenvalue and we analyze the structure of the blocks
- in detail, but here we first define the index of a matrix (Campbell & Meyer 1991).
- Definition 8 Let  $A: \mathbf{R}_n \to \mathbf{R}_n$  be a linear transformation. The index of A is the smallest non-negative integer k such that  $\mathcal{R}(A^{k+1}) = \mathcal{R}(A^k)$ .

An equivalent definition is that the index of A is the largest Jordan block corresponding to the zero eigenvalue of A. It follows from the general theory in (Campbell & Meyer 1991) that a matrix with a semisimple zero eigenvalue has index 1, and as a result, the following properties hold.

14 (i) 
$$\mathbf{R}_n = \mathcal{N}(A) \oplus \mathcal{R}(A)$$
 6
15 (ii)  $\mathcal{R}(A^2) = \mathcal{R}(A)$ 

21

22

25

27

30

34

Since we assume that the inputs and outputs only occur on the slow time scale, the fast dynamics occur on a fixed compact simplex in  $\mathbf{C}_m^+$  and  $K^f$  is a bounded operator that generates a Markov chain, since  $\mathbf{1} \in \mathcal{N}(K^f)^T$ . We define  $\dim(\mathcal{N}(K^f)) = n_f$ , and of course it follows that both  $\mathcal{N}(K^f)$  and  $\mathcal{N}((K^f)^T)$  have a basis of  $n_f$  linearly-independent eigenvectors. Let  $\Pi$  be the  $n_s \times n_f$  matrix whose columns are eigenvectors corresponding to zero eigenvalues of  $K^f$ , and let L be the  $n_f \times n_s$  matrix whose rows are eigenvectors corresponding to zero eigenvalues of  $(K^f)^T$ . One can choose these to form a biorthogonal set and therefore  $L\Pi = I_{n_f}$ . Furthermore,  $\Pi L = P_0$ , where  $P_0$  is the eigenprojection corresponding to the zero eigenvalue of  $K^f$ , and thus  $\mathcal{R}(P_0) = \mathcal{N}(K^f)$  and  $\mathbf{R}_{n_s} = \mathcal{R}(P_0) \oplus \mathcal{R}(I - P_0)$ .

corresponding to the zero eigenvalue of  $K^f$ , and thus  $\mathcal{R}(P_0) = \mathcal{N}(K^f)$  and  $\mathbf{R}_{n_s} = \mathcal{R}(P_0) \oplus \mathcal{R}(I - P_0)$ . By property (i) above  $\mathbf{R}_{n_s} = \mathcal{N}(K^f) \oplus \mathcal{R}(K^f)$  and to show that  $\mathcal{R}(I - P_0) = \mathcal{R}(K^f)$  we observe that the adjoint  $P_0^T$  leads to the decomposition  $\mathbf{R}_{n_s} = \mathcal{R}(P_0^T) \oplus \mathcal{R}(I - P_0^T)$ . We have that  $\mathcal{R}(P_0^T) \equiv \mathcal{N}((K^f)^T)$  is orthogonal to  $\mathcal{R}(I - P_0)$ , and from the basic properties of projections and their adjoints (Kato 1966) it follows that  $\mathcal{R}(I - P_0) = \mathcal{R}(K^f)$ .

Since  $\mathbf{R}_{n_s} = \mathcal{N}(K^f) \oplus \mathcal{R}(K^f)$ , we can write

$$p = P_0 p + (I - P_0) p = \Pi \tilde{p} + \Gamma \hat{p}. \tag{4.4}$$

where  $\tilde{p}=Lp$  and  $\Gamma$  is an  $n_s imes (n_s-n_f)$  matrix whose columns are basis vectors of  $\mathcal{R}(K^f)$ . Then the matrix  $[\Pi\mid\Gamma]$  is an  $n_s imes n_s$  matrix whose columns are basis vectors of  $\mathbf{R}_{n_s}$ . Using (4.4) in (4.1) leads to

$$\Pi \frac{d\tilde{p}}{dt} + \Gamma \frac{d\hat{p}}{dt} = (\frac{1}{\epsilon} K^f + K^s)(\Pi \tilde{p} + \Gamma \hat{p}). \tag{4.5}$$

To obtain the evolution equations for  $\tilde{p}$  and  $\hat{p}$  separately, we define the  $(n_s-n_f)\times n_s$  matrix  $V=[0\mid I_{n_s-n_f}][\Pi\mid \Gamma]^{-1}$ , which has the property that  $V[\Pi\mid \Gamma]=[0\mid I_{m-n_f}]$ . In other words,  $V\Pi=0,\ V\Gamma=I_{n_s-n_f}$ , and by multiplying (4.5) by L and V, respectively, we obtain

$$\frac{d\tilde{p}}{dt} = LK^s(\Pi\tilde{p} + \Gamma\hat{p}),\tag{4.6}$$

$$\frac{d\hat{p}}{dt} = V(\frac{1}{\epsilon}K^f + K^s)(\Pi\tilde{p} + \Gamma\hat{p}) = \frac{1}{\epsilon}VK^f\Gamma\hat{p} + VK^s(\Pi\tilde{p} + \Gamma\hat{p}). \tag{4.7}$$

<sup>&</sup>lt;sup>6</sup> This is the direct sum, but is generally not the orthogonal direct sum.

where we used the fact that  $L\Gamma=0$  because  $\mathcal{N}((K^f)^T))\perp\mathcal{R}(K^f)$ .

On the fast time scale  $\tau=t/\epsilon$  we obtain in the limit  $\epsilon \to 0$  that

$$\frac{d\tilde{p}}{d\tau} = 0, (4.8)$$

$$\frac{d\hat{p}}{d\tau} = VK^f \Gamma \hat{p}. \tag{4.9}$$

- On this time scale the slow variable  $\tilde{p}$  remains constant while the fast variable  $\hat{p}$  evolves according to (4.9).
- 3 On the slow time scale

$$\frac{d\tilde{p}}{dt} = LK^{s}(\Pi\tilde{p} + \Gamma\hat{p}),\tag{4.10}$$

$$\epsilon \frac{d\hat{p}}{dt} = (VK^f + \epsilon VK^s)(\Pi \tilde{p} + \Gamma \hat{p}). \tag{4.11}$$

and the limit  $\epsilon \to 0$  leads to the condition that

$$VK^f\Gamma\hat{p}=0.$$

#### Lemma 9

10

15

$$VK^f\Gamma\hat{p}=0$$

- only if  $\Gamma \hat{p} = 0$ .
- Proof By definition  $\Gamma \hat{p} \in \mathcal{R}(K^f)$ , and since  $\mathcal{R}((K^f)^2) = \mathcal{R}(K^f)$  by property (ii) above, it follows that  $K^f \Gamma \hat{p} = \Gamma q$  for some q. Since  $V\Gamma = I_{n_s n_f}$ ,  $VK^f \Gamma \hat{p} = 0$  only if q = 0, which implies that  $\Gamma \hat{p} = 0$ .
- Since  $\Gamma \hat{p} = 0$ , it follows from the equation (4.10) that

$$\frac{d\tilde{p}}{dt} = LK^s\Pi\tilde{p} \equiv \tilde{K}\tilde{p},\tag{4.12}$$

which shows how the slow evolution between fast simplexes depends on components of the fast evolution through L and  $\Pi$ .

The components of  $\tilde{p}$  represent the probabilities of aggregated states, and since  $\Gamma\hat{p}=0$  it follows from (2.14) that  $p=\tilde{H}\tilde{p}$ , from which one obtains the probabilities of the individual states.

The following example illustrates the structure underlying the general reduction.

**Example 10** Consider a closed triangular reaction system with all reversible reactions, in which reactions 1 and 2 are fast, as shown in Figure 4.1. The total number of molecules is conserved in a closed system of first order reactions of this type, and the transitions in state space are as illustrated in Figure 4.1 when the total number of molecules is two.

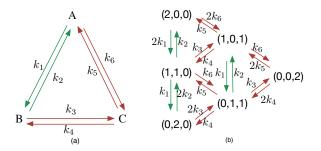


Fig. 4.1 Triangular reaction: red and green arrows denote slow and fast reactions, respectively. (a) The reaction network; (b) The state transition diagram for a total of two molecules.

The matrix  $K^f$  is obtained by setting the rates of all slow steps to zero. The resulting graph has three connected components,  $(2,0,0) \rightleftharpoons (1,1,0) \rightleftharpoons (0,2,0)$ ,  $(1,0,1) \rightleftharpoons (0,1,1)$  and (0,0,2), and this leads to the representation

$$K = \frac{1}{\epsilon} \begin{bmatrix} K_1^f & 0 & 0 \\ 0 & K_2^f & 0 \\ 0 & 0 & K_3^f \end{bmatrix} + \begin{bmatrix} K_1^s & K_{1,2}^s & K_{1,3}^s \\ K_{2,1}^s & K_2^s & K_{2,3}^s \\ K_{3,1}^s & K_{3,2}^s & K_3^s \end{bmatrix},$$
(4.13)

where  $K_i^f$ , i=1,2,3 is the  $m_i \times m_i$  matrix of transition rates within each fast component, and  $K_{i,j}^s$  is an  $m_i \times m_j$  matrix of slow transition rates between fast components. In this example, the  $K_i^f$  are

$$K_1^f = \begin{bmatrix} -2k_1 & k_2 & 0\\ 2k_1 & -(k_1 + k_2) & 2k_2\\ 0 & k_1 & -2k_2 \end{bmatrix}, \quad K_2^f = \begin{bmatrix} -k_1 & k_2\\ k_1 & -k_2 \end{bmatrix}, \quad K_3^f = 0,$$

Note that the vector  ${f 1}$  of the appropriate dimension is a left eigenvector of each  $K_i^f$ , and therefore probability is conserved on each fast component. In view of the block structure of  $K^f$  in (4.13) zero is a semisimple eigenvalue of  $K^f$ .

The sub-matrices of  $K^s$  are

$$K_1^s = \begin{bmatrix} -2k_6 & 0 & 0 \\ 0 & -(k_3 + k_6) & 0 \\ 0 & 0 & -2k_3 \end{bmatrix}, K_2^s = \begin{bmatrix} -(k_4 + k_5 + k_6) & 0 \\ 0 & -(k_3 + k_4 + k_5) \end{bmatrix}, K_3^s = -(2k_4 + 2k_5)$$

and

$$K_{2,1}^s = \begin{bmatrix} 2k_6 & k_3 & 0 \\ 0 & k_6 & 2k_3 \end{bmatrix}, \quad K_{1,2}^s = \begin{bmatrix} k_5 & 0 \\ k_4 & k_5 \\ 0 & k_4 \end{bmatrix}$$

$$K_{3,1}^s = \begin{bmatrix} 0 & 0 & 0 \end{bmatrix}, \quad K_{1,3}^s = \begin{bmatrix} 0 & 0 & 0 \end{bmatrix}^T \quad K_{3,2}^s = \begin{bmatrix} k_6 & k_3 \end{bmatrix}, \quad K_{2,3}^s = \begin{bmatrix} 2k_5 & 2k_4 \end{bmatrix}^T.$$

The matrices L and  $\Pi$  are given by the following.

$$L = \begin{bmatrix} L_1 & 0 & 0 \\ 0 & L_2 & 0 \\ 0 & 0 & L_3 \end{bmatrix}, \qquad \Pi = \begin{bmatrix} \Pi_1 & 0 & 0 \\ 0 & \Pi_2 & 0 \\ 0 & 0 & \Pi_3 \end{bmatrix},$$

where  $L_1=[1\ 1\ 1]$ ,  $L_2=[1\ 1]$ ,  $L_3=1$  are basis vectors of  $\mathcal{N}(K_i^f)^T$ 's. The  $\Pi_i$ 's are the multinomial invariant distributions on the fast components (Gadgil et al. 2005), and are found to be

$$\Pi_1 = \left[ \frac{k_2^2}{(k_1 + k_2)^2} \, \frac{2k_1 k_2}{(k_1 + k_2)^2} \, \frac{k_1^2}{(k_1 + k_2)^2} \, \right]^T, \quad \Pi_2 = \left[ \frac{k_2}{k_1 + k_2} \, \frac{k_1}{k_1 + k_2} \, \right]^T, \quad \Pi_3 = 1.$$

0's are zero row or column vectors with the appropriate dimensions.

As shown above, the dynamics on the slow time scale are governed by (4.12), and in this example the transition rate matrix for the slow system is given by

$$\tilde{K} = LK^{s}\Pi = \begin{bmatrix} L_{1}K_{1}^{s}\Pi_{1} & L_{1}K_{1,2}^{s}\Pi_{2} & L_{1}K_{1,3}^{s}\Pi_{3} \\ L_{2}K_{2,1}^{s}\Pi_{1} & L_{2}K_{2}^{s}\Pi_{2} & L_{2}K_{2,3}^{s}\Pi_{3} \\ L_{3}K_{3,1}^{s}\Pi_{1} & L_{3}K_{3,2}^{s}\Pi_{2} & L_{3}K_{3}^{s}\Pi_{3} \end{bmatrix} =: \begin{bmatrix} \tilde{k}_{1}^{s} & \tilde{k}_{1,2}^{s} & \tilde{k}_{1,3}^{s} \\ \tilde{k}_{2,1}^{s} & \tilde{k}_{2}^{s} & \tilde{k}_{2,3}^{s} \\ \tilde{k}_{3,1}^{s} & \tilde{k}_{3,2}^{s} & \tilde{k}_{3}^{s} \end{bmatrix}$$

where the off-diagonal transition rates  $\hat{k}_{i,j}^s$  are given by

$$\tilde{k}_{1,2}^s = L_1 K_{1,2}^s \Pi_2, \quad \tilde{k}_{1,3}^s = \tilde{k}_{3,1}^s = 0, \quad \tilde{k}_{2,1}^s = L_2 K_{2,1}^s \Pi_1, \quad \tilde{k}_{2,3}^s = L_2 K_{2,3}^s \Pi_3, \quad \tilde{k}_{3,2}^s = L_3 K_{3,2}^s \Pi_2.$$

The diagonal elements are the negatives of the corresponding column sums and therefore  $\tilde{K}$  is the generator of a Markov chain. We will show later – in Theorem 13 – that the transition rate matrix for the reduced system is alway a Markov chain generator. Recall as discussed in Subsection 4.3, we have

$$\mathcal{E}^f = \begin{bmatrix} -1 & 1 \\ 1 & -1 \\ 0 & 0 \end{bmatrix} \quad A^f = \begin{bmatrix} 1 & 1 & 0 \\ 0 & 0 & 1 \end{bmatrix} \quad \tilde{n} = A^f n = \begin{bmatrix} n_1 + n_2 \\ n_3 \end{bmatrix},$$

Thus  $\tilde{n}_1=(2,0)$ ,  $\tilde{n}_2=(1,1)$ , and  $\tilde{n}_3=(0,2)$ . The evolution on the slow time scale is as shown schematically below.

$$(2,0) \xrightarrow{\tilde{k}_{2,1}^s} (1,1) \xrightarrow{\tilde{k}_{3,2}^s} (0,2)$$

- The matrices for the general case in which the total number of molecules is  $N_0$  are given in the Appendix.
- 4.2 The structure of the generator of the slow dynamics
- We recall the standing assumption that there are no inputs or outputs that occur on the fast time scale, and therefore on the fast time scale the reactions are confined to fast simplexes as defined earlier. The slow dynamics moves the state between fast simplexes  $\Omega_f$  on a given simplex  $\Omega$ , and/or between simplexes on the slow time scale. Because the transition matrix for the fast dynamics has the block diagonal form given in (4.3), both L and  $\Pi$  have the same block structure and it suffices to determine the null spaces for a fixed block.

The graph  $\mathcal{G}_s^s$  can be decomposed into sources, internal strong components and absorbing strong components. If all fast reactions on fast simplexes are reversible, then all fast components are strongly connected. If a state or vertex is not connected to any other states, we call it an isolated state, and it is then a (absorbing) strong component itself. Note that in the triangular reaction network as in Example 10, each fast component is an absorbing strong component.

We let  $S_i$  be the set of all states (nodes) in the graph of the  $i^{th}$  simplex and denote the set of the states in the sources, internal strong components and absorbing strong components by  $S_i^{so}$ ,  $S_i^{in}$  and  $S_i^{ab}$ , respectively. The set of all the states, S can be represented by disjoint unions

$$S = \dot{\cup}_i S_i = \dot{\cup}_i (S_i^{so} \dot{\cup} S_i^{in} \dot{\cup} S_i^{ab}).$$

We assume that  $|S_i|=m_i$ ,  $|S_i^{ab}|=m_i^{ab}$ ,  $|S_i^{in}|=m_i^{in}$  and  $|S_i^{so}|=m_i^{so}$ . Thus  $m_i=m_i^{ab}+m_i^{in}+m_i^{so}$ .

By following the general analysis of reaction networks developed in (Othmer 1979) we can write each block  $K_i^f$  in (4.3) as an upper triangular block matrix

$$K_{i}^{f} = \begin{bmatrix} K_{i}^{f,ab} \ K_{i}^{f,ab,in} \ K_{i}^{f,ab,so} \\ K_{i}^{f,in} \ K_{i}^{f,in,so} \\ K_{i}^{f,so} \end{bmatrix},$$

where each block  $K_i^{f,\alpha}$  is the transition matrix between states  $S_i^{\alpha}$ , where  $\alpha=ab,in,so$  and  $K_i^{f,\alpha,\beta}$  is the transition matrix

from the states in  $S_i^{\beta}$  into states in  $S_i^{\alpha}$ , where  $\alpha, \beta = in, so$  or ab.

If the  $i^{th}$  simplex includes  $p_i$  isolated absorbing states and  $q_i$  absorbing strong components with at least two states, then the matrix  $K_i^{f,ab}$  can be written as

where  $\mathbf{0}_{p_i}$  is a  $p_i \times p_i$  zero matrix that reflects the transition rates between the  $p_i$  isolated absorbing states and  $K_{i,j}^{f,ab}$  is an  $m_{i,j}^{ab} \times m_{i,j}^{ab}$  transition matrix describing the transitions between all states in the  $j^{th}$  absorbing strong components with at least two states.

The following result defines an important spectral property of each  $K_i^f$ , which determines the structure of its left and right eigenvectors  $L_i$  and  $\Pi_i$  as shown in Subsection 4.3.

- $\textbf{Theorem 11} \ \ \textit{Each matrix} \ K_i^{f,ab} \ \ \textit{has a semisimple zero eigenvalue and each} \ K_i^{f,in} \ \ \textit{and} \ K_i^{f,so}, \ i=1,\dots,l, \ \textit{is nonsingular}.$
- Proof The proof of this follows from the general result given in (Othmer 1979). This theorem implies that the zero eigenvalue of  $K_i^f$  is semisimple.
- 4.3 The invariant distributions of the fast dynamics

Next we consider the invariant distributions of the fast dynamics, which give the basis vectors in  $\Pi$ . These are vectors  $\pi \geq 0$  such that  $K^f \pi = 0$  and  $\sum_j \pi_j = 1$ . Since every absorbing strong component with at least two states has a unique steady-state probability  $\pi^{ab}_{i,j}, j=1,\cdots,q_i$ .  $\pi^{ab}_{i,j}$  is a basis for  $\mathcal{N}(K^{f,ab}_{i,j})$  since  $K^{f,ab}_{i,j}\pi^{ab}_{i,j}=0$ , and dim  $\mathcal{N}(K^{f,ab}_{i,j})$ =1. Notice that each absorbing strong component with only one state, which corresponds to each diagonal entry of the block  $\mathbf{0}_{p_i}$  in  $K_i^{f,ab}$ , has steady-state probability 1. Using these facts we define

$$ilde{II}_i = egin{bmatrix} I_{p_i} & & & & \\ & \pi^{ab}_{i,1} & & & \\ & & \ddots & & \\ & & & \pi^{ab}_{i,q_i} \end{bmatrix},$$

- where  $I_{p_i}$  is an  $p_i \times p_i$  unit matrix and  $\pi^{ab}_{i,j}$  is an  $m^{ab}_{i,j} \times 1$  vector. Since any states in sources and internal strong components have zero probability at the steady-state, we define the matrices

$$\Pi_{i} = \begin{bmatrix}
\tilde{\Pi}_{i} \\
\mathbf{0}_{r_{i}} & \mathbf{0}_{r_{i}} & \cdots & \mathbf{0}_{r_{i}} \\
\mathbf{0}_{s_{i}} & \mathbf{0}_{s_{i}} & \cdots & \mathbf{0}_{s_{i}}
\end{bmatrix}, \qquad \Pi = \begin{bmatrix}
\Pi_{1} \\
& \ddots \\
& & \Pi_{l}
\end{bmatrix}, \qquad (4.14)$$

- where  $\mathbf{0}_{r_i}$  and  $\mathbf{0}_{s_i}$  are null matrices representing the steady-state probability of all states in internal strong components and
- sources, respectively. Since  $K_i^f \Pi_i = 0$  it follows that  $K^f \Pi = 0$ , and therefore we have an orthogonal basis for  $\mathcal{N}((K^f))$ .

To construct a basis of  $\mathcal{N}((K^f)^T)$ , recall that the multiplicity of an eigenvalue is the same for a matrix and its adjoint, and therefore  $K_{i,j}^{f,ab}$  has exactly one zero eigenvalue and so  $\dim(\mathcal{N}(K_{i,j}^{f,ab})^T)=1$  for each j. The  $1\times m_{i,j}^{ab}$  vector  $\tilde{L}_{i,j}^{ab}\equiv [1,\ldots,1]$  is an eigenvector corresponding to the zero eigenvalue of  $N(K_{i,j}^{f,ab})^T$ , and therefore is a basis of  $\mathcal{N}[(K_{i,j}^{f,ab})^T]$ for each j. Define

$$ilde{L}_i = egin{bmatrix} I_{p_i} & & & & \ & ilde{L}_{i,1}^{ab} & & & \ & & \ddots & & \ & & ilde{L}_{i,q_i}^{ab} \end{bmatrix}$$

and note that  $\tilde{L}_i K_i^{f,ab} = 0$ . By defining  $L_i = \left[ \tilde{L}_i \ A_i \ B_i \right]$ , where  $A_i = -\tilde{L}_i K_i^{f,ab,in} (K_i^{f,in})^{-1}$  and  $B_i = -\left( \tilde{L}_i K_i^{f,ab,so} + \tilde{L}_i K_i^{f,ab,so} \right)$  $A_i K_i^{f,in,so}) (K_i^{f,so})^{-1}$ , one can see that

$$L_{i}K_{i}^{f} = \begin{bmatrix} \tilde{L}_{i} \ A_{i} \ B_{i} \end{bmatrix} \begin{bmatrix} K_{i}^{f,ab} \ K_{i}^{f,ab,in} \ K_{i}^{f,ab,so} \ K_{i}^{f,in,so} \end{bmatrix} = 0.$$

Thus,

$$LK^f = 0$$
.

where

$$L \equiv \begin{bmatrix} L_1 & & \\ & \ddots & \\ & & L_l \end{bmatrix}. \tag{4.15}$$

- One can see that all row vectors of  $L_i$  consist of a basis of  $\mathcal{N}((K_i^f)^T)$  and it follows from the block diagonal structure of L
- that all row vectors of L are basis vectors of  $\mathcal{N}((K^f)^T)$ . One can also show that the sets  $\{L_i\}$  and  $\{\Pi_i\}$  are biorthogonal.

**Remark 12** When all components are strongly connected, e.g., all fast reactions are reversible, the matrices L and  $\Pi$ reduce to

$$L = egin{bmatrix} ilde{L}_1 & & & & \ & \ddots & & \ & & ilde{L}_l \end{bmatrix}, \quad ext{ and } \quad arPi = egin{bmatrix} arPi_1 \dots & & & \ & \ddots & & \ & arPi_l \end{bmatrix},$$

where  $\tilde{L}_i$  is a  $1 \times m_i$  vector  $[1, 1 \cdots 1]$  and  $\Pi_i$  is an  $m_i \times 1$  steady-state vector of a strong component  $\mathcal{L}_i$ . Here  $m_i$  is the number of states in  $\mathcal{L}_i$ .

- The following theorem shows that the slow evolution is always Markovian, even when a fast simplex has multiple components, each of which may have sources and/or internal components.
- Theorem 13  $\tilde{K} = LK^s\Pi$  is the generator of a Markov chain.
- Proof In order to prove this, we only need to show that the sum of each column of  $\tilde{K}$  is zero and the off-diagonal entries are nonnegative. Without loss of generality and to avoid complicated subindices, we consider the first column of  $\tilde{K}$ . The first column block of  $\tilde{K}$ , denoted as  $(\tilde{K})_1$  is given by

$$(\tilde{K})_1 = [L_1 K_1^s \Pi_1 \quad L_2 K_{2,1}^s \Pi_1 \quad \cdots \quad L_n K_{n,1}^s \Pi_1]^T,$$

where n is the number of fast components, block  $L_iK_{i,1}^s\Pi_1 \in \mathbf{R}_{\mathrm{ab}_i \times \mathrm{ab}_1}, i=1,\ldots,n$ , ab<sub>i</sub> is the number of absorbing strong components of the i-th fast component. The sum of all the rows of  $\tilde{K}_1$  is

$$\begin{split} & \sum_{i} \left( \sum_{k_{i}} (L_{i} K_{i,1}^{s} \Pi_{1})^{\text{row } k_{i}} \right) = \sum_{i} \sum_{k_{i}} (L_{i} K_{i,1}^{s})^{\text{row } k_{i}} \Pi_{1} = \sum_{i} \left( \sum_{k_{i}} L_{i}^{\text{row } k_{i}} \right) K_{i,1}^{s} \Pi_{1} \\ & = \sum_{i} \mathbf{1}_{1 \times D_{i}} K_{i,1}^{s} \Pi_{1} = \left( \sum_{i} \mathbf{1}_{1 \times D_{i}} K_{i,1}^{s} \right) \Pi_{1} = \mathbf{0}_{1 \times D_{1}} \Pi_{1} = \mathbf{0}_{1 \times \text{ab}_{1}}, \end{split}$$

where  $A^{\text{row }k_i}$  denotes the  $k_i$ -th row of matrix A and  $D_i$  is the number of nodes in the i-th fast component. The third equality follows from the fact that the column sum of  $L_i$  is always one, because each  $L_i$  defines an invariant probability and the sum must be one. The last equality follows from the fact that the column sum of  $K_{i,1}^s$  is zero. Since non-positive entries appear only along the diagonal of  $K_i^s$ , the off-diagonal entries of  $\tilde{K}$  are nonnegative.

To summarize, we now have the approximate equation for the probability distribution on the slow time scale

$$\frac{d\tilde{p}}{dt} = LK^s \Pi \tilde{p},\tag{4.16}$$

where the matrices L and  $\Pi$  are given above. Clearly the utility of the reduction depends heavily on whether the invariant distributions of the fast dynamics are easily computed. This is possible for a network of first-order reactions, and for closed systems the distribution is multinomial if the initial distribution is multinomial, while for open first-order systems the distribution is a product Poisson (Gadgil *et al.* 2005). The general case of first-order reactions is completely solved in (Jahnke & Huisinga 2007), where the authors show that the solution can be represented as the convolution of multinomial and product Poisson distributions with time-dependent parameters that evolve according to the standard equations.

Analytical results for bimolecular reactions are more limited. However it is known that the invariant distributions of a class of Markov chains that arise in queuing theory have a product form (Boucherie & Dijk 1991), and it has been shown that this also holds for a zero-deficiency reaction network (which means that  $\mathcal{R}(\mathcal{E}) \cap \mathcal{N}(\nu) = \phi$ ) under the assumption of ideal mass-action kinetics (Anderson & Kurtz 2011, Mélykúti *et al.* 2014). When this does not apply the stationary distributions frequently involve hypergeometric functions (McQuarrie 1967).

# 4.4 A detailed example of the reduction

17

21

22

24

29

31

32

33

36

To illustrate the reduction method on general reaction networks, we consider the three reaction networks shown in Figure 4.2. The resulting states beginning from one molecule of A and two of F are shown in Table 2, where the states are in the order of molecular species  $A, B, \dots, G$ . The state space of network 3 is a subset of that of networks 1 and 2 since reactions with rates  $k_3$  and  $k_5$  are missing, as seen in see Table 2 (right). The corresponding full state networks as shown in Figure 4.3 are generated using MATLAB.

By switching off the slow reactions in the graphs of the full state transition diagram shown in Figure 4.3 we obtain three fast components for each network as shown in Figure 4.4 (top), (center) and (bottom) respectively. The fast components on the right for every network are strongly connected and are the same since they are all generated by the reversible reactions  $2F \leftrightarrow G$ . By highlighting the nodes appearing in the same absorbing strong component, we see that in the state diagram of network 1, each fast component has a unique absorbing strong component. Comparing the top and center

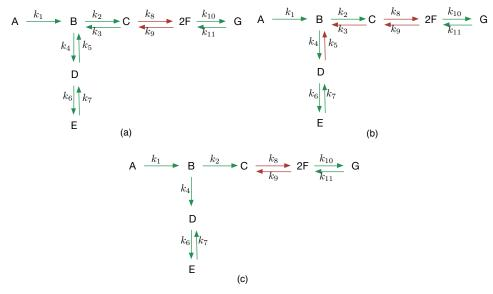


Fig. 4.2 (a) Network 1. (b) Network 2. (c) Network 3. Red and green arrows denote slow and fast reactions, respectively.

1	1000020	2	0100020	3	1010000
4	1000001	5	0010020	6	0001020
7	0110000	8	0100001	9	1100000
10	0000040	11	0020000	12	0010001
13	0000120	14	0011000	15	0001001
16	0200000	17	1001000	18	0000021
19	0010100	20	0000101	21	0101000
22	1000100	23	0000002	24	0100100
25	0002000	26	0001100	27	0000200

1	1000020	2	0100020	3	1010000
4	1000001	5	0010020	6	0001020
7	0110000	8	0100001		
10	0000040	11)	0020000		
13	0000120	14)	0011000	15	0001001
				18	0000021
19	0010100	20	0000101	21	
22	1000100	23	0000002	24	

Table 2 Accessible states of networks. Left: Network 1 & 2; Right: Network 3

- graphs in Figure 4.4, we see the only difference occurs in the middle component. Network 2 has one more absorbing strong component than network 3, and the remainder are the same.
- We perform the reduction method on the three networks and obtain the reduced slow transition matrices for each network as follows. The detailed steps in the reduction are shown in supplemental material available at http://math.
- $_{ t 5}$  umn.edu/~othmer/Reduction.pdf. One finds that the columns of the 3 imes3 matrix  $K_1$ , the generator of the slow
- dynamics for network 1, are given by

$$\begin{bmatrix} \tilde{K}_{1})_{1} & (\tilde{K}_{1})_{2} \\ \frac{-k_{9}k_{11}k_{5}k_{7}(k_{3}+k_{2})-k_{8}k_{2}k_{5}k_{7}(k_{10}+k_{11})-k_{9}k_{11}k_{3}k_{4}(k_{6}+k_{7})}{(k_{10}+k_{11})(k_{3}k_{4}k_{6}+k_{2}k_{5}k_{7}+k_{3}k_{4}k_{7}+k_{3}k_{5}k_{7})} & \frac{k_{8}k_{2}k_{5}k_{7}(k_{3}k_{5}k_{7}+2k_{2}k_{5}k_{7}+k_{3}k_{4}k_{7}+k_{3}k_{4}k_{6})}{k_{2}k_{5}k_{7}(k_{3}k_{4}k_{6}+k_{2}k_{5}k_{7}+k_{3}k_{4}k_{7}+k_{3}k_{5}k_{7})^{2}} \\ \frac{k_{9}k_{11}}{k_{10}+k_{11}} & \frac{-k_{8}k_{2}k_{5}k_{7}(k_{3}k_{5}k_{7}+2k_{2}k_{5}k_{7}+k_{3}k_{4}k_{7}+k_{5}k_{7})^{2}}{k_{2}k_{5}k_{7}(k_{3}k_{4}k_{6}+k_{2}k_{5}k_{7}+k_{3}k_{4}k_{7}+k_{3}k_{5}k_{7})^{2}} \\ \frac{k_{8}k_{2}k_{5}k_{7}}{k_{3}k_{4}k_{6}+k_{2}k_{5}k_{7}+k_{3}k_{4}k_{7}+k_{3}k_{5}k_{7}} & 0 \\ & (\tilde{K}_{1})_{3} \\ & (\tilde{K}_{1})_{3} \\ & (\tilde{K}_{1})_{3} \\ & (\tilde{K}_{1})_{4} \\ & (\tilde{K}_{1})_{5} \\ & (\tilde{K}_{1})_{6} \\ & (\tilde{K}_{1})_{6} \\ & (\tilde{K}_{1})_{6} \\ & (\tilde{K}_{1})_{6} \\ & (\tilde{K}_{1})_{7} \\ & (\tilde{K}_{1})_{8} \\ &$$

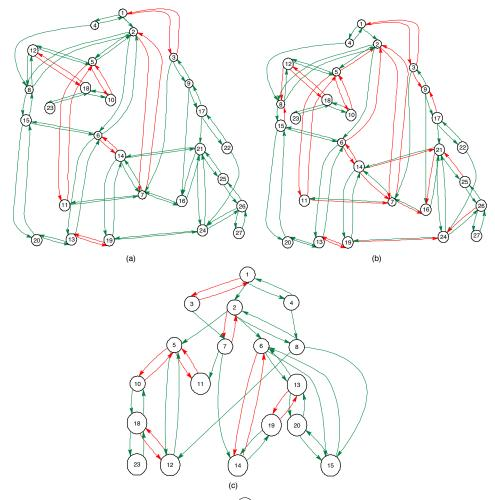


Fig. 4.3 The graphs of the full state transition diagram with initial state (1-(1,0,0,0,0,2,0)) for network 1-3, red arrows denote slow reactions. (a) Network 1. (b) Network 2. (c) Network 3. Red and green arrows denote slow and fast reactions, respectively.

The first three columns of  $ilde{K}_2$  are given by

$$\begin{bmatrix} (\tilde{K}_2)_1 & (\tilde{K}_2)_2 & (\tilde{K}_2)_3 \\ -(k_3+k_8) - \frac{k_9k_{11}}{k_{10}+k_{11}} + \frac{k_3k_2}{k_2+k_4} & \frac{k_5k_2k_7}{(k_2+k_4)(k_6+k_7)} & 2k_8 \\ \frac{k_3k_4}{k_2+k_4} & \frac{-k_5k_2k_7}{(k_2+k_4)(k_6+k_7)} - \frac{k_9k_{11}}{k_{10}+k_{11}} & 0 \\ \frac{k_9k_{11}}{k_{10}+k_{11}} & 0 & -(k_3+2k_8) + \frac{k_3k_2}{k_2+k_4} \\ 0 & \frac{k_9k_{11}}{k_{10}+k_{11}} & \frac{k_3k_4}{k_2+k_4} \\ 0 & 0 & 0 \\ k_8 & 0 & 0 \end{bmatrix},$$

and the last three columns are given by

$$\begin{bmatrix} (\tilde{K}_2)_4 & (\tilde{K}_2)_5 & (\tilde{K}_2)_6 \\ 0 & 0 & \frac{6k_9k_{11}(k_{10}+k_{11})}{3k_{10}^2+6k_{10}k_{11}+k_{11}^2} \\ k_8 & 0 & 0 \\ \frac{k_5k_2k_7}{(k_2+k_4)(k_6+k_7)} & 0 & 0 \\ \frac{-k_5k_2k_7}{(k_2+k_4)(k_6+k_7)} - (k_3+k_8) + \frac{k_3k_2}{k_2+k_4} & \frac{2k_5k_2k_7}{(k_2+k_4)(k_6+k_7)} & 0 \\ \frac{k_3k_4}{k_2+k_4} & \frac{-2k_5k_7}{k_6+k_7} + \frac{2k_5k_4k_7}{(k_2+k_4)(k_6+k_7)} & 0 \\ 0 & 0 & \frac{-6k_9k_{11}(k_{10}+k_{11})}{3k_{10}^2+6k_{10}k_{11}+k_{11}^2} \end{bmatrix},$$

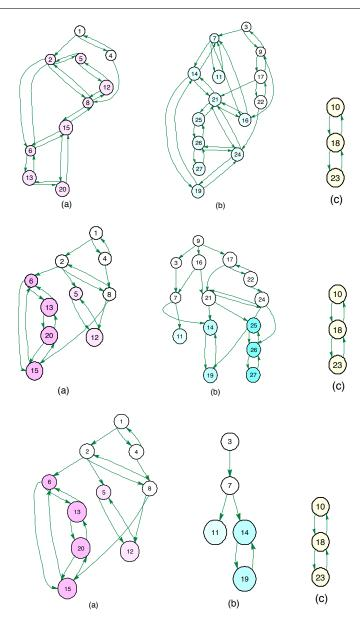


Fig. 4.4 The three fast components for network 1 (top), network 2 (center) and network 3 (bottom). The first has three fast components and three absorbing strong components, the second has three fast components and six absorbing strong components, and the third has three fast components and five absorbing strong components.

Finally,

$$\tilde{K}_{3} = \begin{bmatrix} -k_{8} - \frac{k_{9}k_{11}}{k_{10} + k_{11}} & 0 & 2k_{8} & 0 & \frac{6k_{9}k_{11}(k_{10} + k_{11})}{3k_{10}^{2} + 6k_{10}k_{11} + k_{11}^{2}} \\ 0 & -\frac{k_{9}k_{11}}{k_{10} + k_{11}} & 0 & k_{8} & 0 \\ \frac{k_{9}k_{11}}{k_{10} + k_{11}} & 0 & -2k_{8} & 0 & 0 \\ 0 & \frac{k_{9}k_{11}}{k_{10} + k_{11}} & 0 & -k_{8} & 0 \\ k_{8} & 0 & 0 & 0 & -\frac{6k_{9}k_{11}(k_{10} + k_{11})}{3k_{10}^{2} + 6k_{10}k_{11} + k_{11}^{2}} \end{bmatrix}$$

- A number of general facts emerge from this example.
- 1. If each fast component has a unique absorbing strong component, entries of the left eigenvector of the fast transition matrix  $K^f$  are all one's, i.e. L = [1, 1, ..., 1]. In this case, there is no need to calculate A's and B's.
- 2. The column sum of  $L_i$  is always one.
- 3. The dimension of the reduced slow transition matrix  $\tilde{K}$  is the total number of absorbing strong components. Our reduc-
- tion method does not require the uniqueness of absorbing strong component in each fast component. Without loss of

generality, we consider the middle component of network 3 for example, see Figure 4.5. It is obvious that the probability of  $\boxed{7}$  choosing to transit to  $\boxed{11}$  is  $k_2/(k_2+k_4)$ , and the probability of transiting to  $\boxed{14}$  is  $k_4/(k_2+k_4)$ . Conceptually we can suppose that this 5-state component is comprised of  $\boxed{3} \rightarrow \boxed{7} \rightarrow \boxed{11}$  with probability  $k_2/(k_2+k_4)$ , and occurs as  $\boxed{3} \rightarrow \boxed{7} \rightarrow \boxed{14} \rightleftharpoons \boxed{19}$  with probability  $k_4/(k_2+k_4)$ , and the reduction method reflects this correctly. To see this, denote the probability vector corresponding to the 5-state component by

$$P = [P_{11}, P_{14}, P_{19}, P_7, P_3]^T.$$

Then the left eigenvector L is found to be

$$L = \begin{bmatrix} 1 & 0 & 0 & \frac{k_2}{k_2 + k_4} & \frac{k_2}{k_2 + k_4} \\ 0 & 1 & 1 & \frac{k_4}{k_2 + k_4} & \frac{k_4}{k_2 + k_4} \end{bmatrix},$$

and the probability vector of the reduced network is given by

$$\tilde{P} = LP = \begin{bmatrix} P_{11} + \frac{k_2}{k_2 + k_4} (P_7 + P_3) \\ P_{14} + P_{19} + \frac{k_4}{k_2 + k_4} (P_7 + P_3) \end{bmatrix},$$

the first row of  $\tilde{P}$  corresponds to the probability of being trapped in the absorbing strong component 1, whereas the second row corresponds to the probability of evolving to the other absorbing strong component 14  $\longrightarrow$  19. The accumulated state associated with 30  $\longrightarrow$  11 is obtained by switching off the reaction with rate  $k_4$ , which is (2,0,0), and similarly 30  $\longrightarrow$  14  $\longrightarrow$  19 gives rise to (2,1,0).

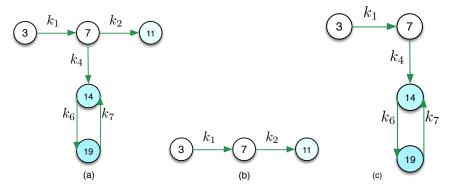


Fig. 4.5 Illustration of multiple absorbing strong components within one fast component: Network 2 middle graph

4. Comparing the reaction network 2 and 3 as shown in Figure 4.2, we can see network 2 has two more reverse slow reactions, i.e. reactions with rate  $k_3$  and  $k_5$ . Consider the reduced slow transition matrices  $\tilde{K}_2$  and  $\tilde{K}_3$ , if we let  $k_3$  and  $k_5$  be zeros in  $\tilde{K}_2$ , then  $\tilde{K}_2$  and  $\tilde{K}_3$  are the same except  $\tilde{K}_2$  has one extra row and column of zeros, which correspond to the absorbing strong component  $(25) \longleftrightarrow (27)$  that only exists in network 2.

#### 4.5 The mean and variance

Often the first and second moments of the distribution of each species is desired, and from the previous analysis one can find an approximate expression for the mean and variance of each species as follows. Define a projection operator  $\mathcal{T}_k$  as

$$\mathcal{T}_k(n) = n_k,$$

17

where  $n=(n_1,\ldots,n_s)$ . Observing from the previous analysis that each state  $S_{ij}$ , the  $j^{th}$  state in  $\mathcal{L}_i$ , has a probability distribution  $\pi_{ij}\tilde{p}_i(t)$  at time t, one can find for each  $k=1,\ldots,s$ 

$$E[n_k, t] = \sum_{i,j} \mathcal{T}_k(n^{ij}) \tilde{p}_i(t) \pi_{ij}, \tag{4.17}$$

$$Var[n_k, t] = \sum_{i,j} [\mathcal{T}_k(n^{ij})]^2 \tilde{p}_i(t) \pi_{ij} - E[n_k, t]^2, \tag{4.18}$$

where  $n^{ij}$  denotes the vector n of molecular numbers corresponding to the state  $S_{ij}$ . Thus we can obtain formal solutions (4.17) and (4.18) for mean and variance of each species on the slow dynamics.

In linear models, it is possible to obtain explicit expressions for mean and variance (Gadgil *et al.* 2005). In that case one can consider transitions between species as random walks of a molecule. This fact leads to a simple stochastic algorithm for computation and especially, if each fast component  $C_i$  in the reaction network is strongly connected, the quasi-steady-state distribution of the fast component is multinomial (Gadgil *et al.* 2005). Thus one can compute the conditional expectation  $E[\mathcal{R}^s(n)|\tilde{n}]$  as follows; The quasi-steady-state probability vector  $\pi_i$  of a component  $C_i$  can be computed by using

$$K_f^i \pi_i = 0, \sum_{i=1}^{m_i} \pi_{ij} = 1,$$

where  $\pi_{ij}$  is a steady-state probability of  $j^{th}$  species  $\mathcal{M}_{ij}$  in the  $i^{th}$  component. If the reactant of a slow reaction is  $\mathcal{M}_{ij}$ , then one can obtain the transition rate for the reaction

$$E[\mathcal{R}^s(n) \mid \tilde{n}] = K^s \pi_{ij} \tilde{n},$$

where  $k_s$  is the transition rate constant of the reaction  $R^s$ .

Further insight into the structure of the slow dynamics is gotten from the fact that entry of  $(LK^s\Pi)$  is a conditional expectation when all fast components are strongly connected, as proven next.

**Theorem 14** Suppose that fast components are strongly connected. Then the approximate transition rate  $\tilde{\mathcal{R}}_{\ell}$  for the transition rate of all slow reactions from  $j^{th}$  to  $i^{th}$  fast component is

$$\tilde{\mathcal{R}}_{\ell} = \sum_{\ell} c_{\ell} E[h_{\ell}(n) \mid \tilde{n}] = \sum_{\ell} E[\mathcal{R}_{\ell}^{s}(n) \mid \tilde{n}],$$

where  $c_\ell$  is the transition rate constant of the  $\ell^{th}$  slow reaction which transits states from  $j^{th}$  to  $i^{th}$  fast component and  $h_\ell$  is the combinatorial number of reactants of the  $\ell^{th}$  slow reaction.

Proof First note that by an occurrence of the  $\ell^{th}$  slow reaction, a state in the fast component  $\mathcal{L}_f^j$  is transformed into a state in the fast component  $\mathcal{L}_f^i$ . When a fast component is strong the variable  $\tilde{n} = A_f n$  is uniquely defined in each component, we suppose that  $\tilde{n} = \tilde{n}^i$  for  $\mathcal{L}_f^i$  and  $\tilde{n} = \tilde{n}^j$  for  $\mathcal{L}_f^j$ . Let  $n^{i,k}$  be the vector of molecular numbers that denote the state  $S_{ik}$ , the  $k^{th}$  state in the component  $\mathcal{L}_f^i$ .

Since  $LK^s\Pi$  is a Markov chain generator, it follows from the reduced equation (4.12) that the approximate transition rate for a transitions from the  $j^{th}$  to the  $i^{th}$  fast component is given by the  $(i,j)^{th}$  entry of  $LK^s\Pi$ , which is computed as follows.

$$(LK^{s}\Pi)_{ij} = (diag[L_{1}, \dots, L_{n_{f}}]K^{s}diag[\Pi_{i}, \Pi_{2}, \dots, \Pi_{n_{f}}])_{ij}$$

$$= [1 \ 1 \ \dots \ 1] \begin{bmatrix} (K_{ij}^{s})_{11} & \dots & (K_{ij}^{s})_{1m_{j}} \\ (K_{ij}^{s})_{21} & \dots & (K_{ij}^{s})_{2m_{j}} \\ \vdots & \vdots & \vdots \\ (K_{ij}^{s})_{m_{i}1} & \dots & (K_{ij}^{s})_{m_{i}m_{j}} \end{bmatrix} \begin{bmatrix} \pi_{j1} \\ \pi_{j2} \\ \vdots \\ \pi_{jm_{j}} \end{bmatrix}$$

$$= \sum_{q} \sum_{p} (K_{ij}^{s})_{pq} \pi_{jq} = \sum_{q} c_{\ell} h_{\ell}(n^{j,q}) P(n = n^{j,q} \mid \tilde{n} = \tilde{n}^{j})$$

$$= c_{\ell} E[h_{\ell}(n) \mid \tilde{n} = \tilde{n}^{j}] = E[\mathcal{R}_{\ell}^{s}(n) \mid \tilde{n} = \tilde{n}^{j}]$$

- where the  $(i,j)^{th}$  block matrix of  $K^s$ ,  $K^s_{ij}$ , is a matrix of transition rates from the states of  $\mathcal{L}^j_f$  to those of  $\mathcal{L}^i_f$  and so  $(K^s_{ij})_{pq}$  is the rate of transitions from the  $q^{th}$  state in  $\mathcal{L}^j_f$  into the  $p^{th}$  state in  $\mathcal{L}^i_f$ . In the fourth equality, we made use of the fact that  $\sum_n (K^s_{ij})_{pq} = \sum_\ell c_\ell h_\ell(n^{j,q})$  and  $\pi_{jq}$  is the conditional probability  $P(n=n^{j,q}\mid \tilde{n}=\tilde{n}^j)$ .
- Remark 15 The result is true in general but the proof is somewhat more involved since the structure of the  $L_i$  and the  $\Pi_j$  is more complicated.
- When  $\tilde{n}$  defined earlier is uniquely defined in each discrete simplex  $\mathcal{L}_f^i$ , we have the relationship between the full and reduced systems shown in the following table.

	Original system	Reduced system
variable	n	$\tilde{n} = A^f n$
stoichiometry	$ u \mathcal{E}^s$	$\tilde{\nu\mathcal{E}}^s = A^f \nu \mathcal{E}^s$
transition rate	$\mathcal{R}^s(n)$	$\tilde{\mathcal{R}}^s(n) = E[\sum \mathcal{R}^s   \tilde{n}]$

Moreover, under the assumptions in Theorem 14 we can obtain an approximate chemical master equation on the slow time scale when the fast components are strongly connected. If the original master equation is given by

$$\begin{split} \frac{d}{dt}P(n,t) &= \sum_{\ell} \frac{1}{\epsilon} \left[ \mathcal{R}^f_{\ell}(n - \nu \mathcal{E}^f_{(\ell)}) \cdot P(n - \nu \mathcal{E}^f_{(\ell)}, t) - \mathcal{R}^f_{\ell}(n) \cdot P(n,t) \right] \\ &+ \sum_{k} \left[ \mathcal{R}^s_{k}(n - \nu \mathcal{E}^s_{(k)}) \cdot P(n - \nu \mathcal{E}^s_{(k)}, t) - \mathcal{R}^s_{k}(n) \cdot P(n,t) \right], \end{split}$$

then the master equation in the reduced system is approximated (with error less than  $O(\epsilon)$ )

$$\frac{d\tilde{p}(\tilde{n},t)}{dt} = \sum_{k} \tilde{R}_{k}^{s}(\tilde{n} - \nu \tilde{\mathcal{E}}^{s}{}_{(k)})\tilde{p}(\tilde{n} - \nu \tilde{\mathcal{E}}^{s}{}_{(k)},t) - \tilde{R}_{k}^{s}(\tilde{n})\tilde{p}(\tilde{n},t), \tag{4.19}$$

where  $\tilde{n}=A^f n, \, \nu \tilde{\mathcal{E}}^s{}_{(k)}=A^f \nu \mathcal{E}^s_{(k)}$  and  $\tilde{R}^s_k(\tilde{n})=E[\sum \mathcal{R}^s_k(n)|\tilde{n}].$  In a later section we obtain a modified stochastic simulation algorithm from (4.19). If there are sources or internal strong components the master equation for the slow system contains additional terms.

#### 5 A stochastic simulation algorithm for the slow dynamics

- 5.1 A stochastic simulation algorithm based on the QSS approximation
- 20 Preparation:
- Identify fast and slow reactions.
- For a given initial state n(0), switch off the slow reactions and generate the transition matrix  $K^f$  of the fast component that n(0) lies in by implementing Algorithm 1.
- Identify the fast simplex that n(0) lies in to determine  $A^{f,ab}$ .
- Define  $\tilde{n} \equiv A^{f,ab}n$ ,  $\widetilde{\nu\mathcal{E}^s} \equiv A^{f,ab}\nu\mathcal{E}^s$ .
- Denote the fast simplex that n(0) lies in to be  $\tilde{n}(0)=A^{f,ab}n(0)\equiv \tilde{n}_j$ , i.e., jth fast simplex and its target fast simplexes through slow reactions, denoted as  $\tilde{n}_i$  (could be more than one).
- Identify the fast transition matrices within the ith and jth fast simplexes, respectively, denoted as  $K^{f,ab_i}, K^{f,ab_j}$ . Identify slow transition matrices from jth to ith fast simplexes, denoted as  $K^s_{i,j}$ .
- Compute  $L_i$  and  $\Pi_j$  such that  $L_i K^{f,ab_i} = 0$  and  $K^{f,ab_j} \Pi_j = 0$ .
  - Step 1. Scheme for a fast simplex: Computing slow reaction rates from the QSS state of fast a simplex
- 1. Compute the slow transition rate  $ilde{\mathcal{R}}^s( ilde{n}_j)\equiv ilde{K}_{i,j}^s=L_iK_{i,j}^s\Pi_j$  from the jth fast simplex to all its target simplexes.
- 2. Compute  $ilde{R}^s_{tot} = \sum_i ilde{\mathcal{R}}^s_i( ilde{n}_j).$
- Step 2. **Scheme for simulation of slow reactions**: Simulating the slow reactions with the reaction rates obtained in Step 1

- 1. Generate two random numbers  $r_1$  and  $r_2$  from the uniform distribution on (0,1).
- 2. Set  $au = -\frac{\log(r_1)}{\tilde{R}^s_{tot}}$  and choose k such that  $\sum_{i=1}^{k-1} \tilde{\mathcal{R}}^s_i(\tilde{n}_j) < r_2 \tilde{R}^s_{tot} \leq \sum_{i=1}^k \tilde{\mathcal{R}}^s_i(\tilde{n}_j).$

$$\sum_{i=1}^{k-1} \tilde{\mathcal{R}}_i^s(\tilde{n}_j) < r_2 \tilde{R}_{tot}^s \le \sum_{i=1}^k \tilde{\mathcal{R}}_i^s(\tilde{n}_j)$$

- Step 3. Update
- Let  $t \leftarrow t + \tau$  and  $\tilde{n} \leftarrow \tilde{n} + \widetilde{\nu \mathcal{E}_k^s}$ . Go to Step 1.

1. The main idea of the modified Gillespie algorithm is to perform the traditional algorithm on a reduced rather than the original reaction network. For instance, in Example 10,

$$A^f = \begin{bmatrix} 1 & 1 & 0 \\ 0 & 0 & 1 \end{bmatrix} \quad \tilde{n}(0) = A^f n(0) = (2, 0) \quad \widetilde{\nu \mathcal{E}^s} = A^f \nu \mathcal{E}^s = \begin{bmatrix} -1 & 1 \\ 1 & -1 \end{bmatrix},$$

and  $\nu \bar{\mathcal{E}}^s$  provides the stoichiometric matrix for a reduced reaction network. The reduced reaction network can be written as

$$\mathcal{M}_1 \rightleftharpoons \mathcal{M}_2$$
,

where  $\mathcal{M}_1, \mathcal{M}_2$  are what we call "pseudo species" in the reduced network, and the new initial state  $\tilde{n}(0)=(2,0)$  corresponds to only two molecules of species  $\mathcal{M}_1$ . Each pseudo species represents one fast (absorbing) strong component, in this case

$$\mathcal{M}_1: A \rightleftharpoons B \quad \mathcal{M}_2: C.$$

The slow reaction rates in the reduced network are computed using  $LK^s\Pi$  as before except  $K^f$  and  $K^s$  are for the original reaction diagram rather than state diagram, i.e.

$$K_{1}^{f} = \frac{A}{B} \begin{bmatrix} -k_{1} & k_{2} \\ k_{1} & -k_{2} \end{bmatrix} \quad K_{2}^{f} = C \begin{bmatrix} 0 \end{bmatrix} \quad K_{2,1}^{s} = C \begin{bmatrix} k_{6} & k_{3} \end{bmatrix} \quad K_{1,2}^{s} = \frac{A}{B} \begin{bmatrix} k_{5} \\ k_{4} \end{bmatrix}$$

After finding the forward reaction rate from  $\mathcal{M}_1$  to  $\mathcal{M}_2$  to be  $(k_1k_3+k_2k_6)/(k_4+k_5)$  and the backward rate  $k_4+k_5$ , one can initialize the Gillespie algorithm as usual.

Example 10 is the special case in which each fast component is strongly connected, i.e. only fast absorbing strong components or sinks exist. In general, one should identify sink, internal, and source strong components in the reaction graph. Once they are identified, the graph becomes a tree. Then one can use for example depth-first search to identify the fast discrete simplexes as defined in 5 in order to find  $A^f$ .

The algorithm entails computation of the matrix of the slow dynamics, and whether one does this once for all initially, which may be advantageous when doing multiple realizations, or on the fly when only a few realizations are desired, is a matter of choice. In single realizations the entire state space generated by Algorithm 1 may not be explored and 'on-the-fly' computation of the slow transition rates may be advantageous.

# 6 Applications

13

In this section we analyze three examples: a bacterial moter model, an enzyme-inhibitor model and a model from PFK system. These examples illustrate the reduction when there are relatively few states in the system. In these cases one can find the approximate probability distribution of the slow variables by solving the reduced matrix equation  $d\tilde{p}/dt = LK^s \Pi \tilde{p}$ directly. Of course the main step is to find the matrix in the reduced equation

$$\frac{d\tilde{p}}{dt} = LK^s\Pi\tilde{p}.$$

Example 1 (A bacterial moter model)

This example arises as a model for control of the rotational bias in the flagellar motor of E. coli (Othmer 2005). At the base of the motor are sites at which the protein  $CheY_p$  can bind, and the occupancy of the sites biases the probability of switching the direction of rotation of the motor. Here we consider the following scheme for binding  $CheY_p$  (represented by Y) to these sites.

Here  $CW_k$  and  $CCW_k$  represent clockwise and counterclockwise flagellar rotation, respectively. We assume that the horizontal transitions are fast, while the vertical transitions are slow, which leads to two strongly connected fast components comprising the horizontal steps.

Thus the two  $(n+1) \times (n+1)$  fast reaction rate matrices are given by

$$K_1^f = \begin{bmatrix} -nk_1Y & k_{-1} & 0 & \dots \\ nk_1Y & -(k_{-1} + (n-1)k_1Y) & \ddots & & & \\ & (n-1)k_1Y & \ddots & \ddots & & \\ & & \ddots & \ddots & nk_{-1} \\ & & & k_1Y - nk_{-1} \end{bmatrix} \qquad K_2^f = \begin{bmatrix} -nk_3Y & k_{-3} & 0 & \dots \\ nk_3Y & -(k_{-3} + (n-1)k_3Y) & \ddots & & \\ & & (n-1)k_3Y & \ddots & \ddots & \\ & & & \ddots & \ddots & nk_{-3} \\ & & & k_3Y - nk_{-3} \end{bmatrix}.$$

Moreover, the slow reaction rate matrix is

$$K^s = \begin{bmatrix} -A & B \\ A & -B \end{bmatrix},$$

where

$$A = diag(\alpha_0, \dots, \alpha_n)$$
 and  $B = diag(\beta_0, \dots, \beta_n)$ .

Let  $\Pi=[\Pi_1\mid \Pi_2]$  and let  $\Pi_i, i=1,2$  be stationary distributions of  $K_i^f, i=1,2$  respectively , *i.e*,  $\Pi_i$  is the right eigenvector of  $K_i^f$  corresponding to the zero eigenvalue with  $\sum_j \Pi_{ij}=1$ , where  $\Pi_{ij}$  denotes the  $j^{th}$  entry of the vector  $\Pi_i$ . Then the reduced equation can be written

$$\frac{d\tilde{p}}{dt} = LK^s\Pi\tilde{p},$$

5 where

11

12

$$LK^{s}\Pi = \begin{bmatrix} -\sum_{i=1}^{n+1} \alpha_{i-1}\Pi_{1i} & \sum_{i=1}^{n+1} \beta_{i-1}\Pi_{2i} \\ \sum_{i=1}^{n+1} \alpha_{i-1}\Pi_{1i} & -\sum_{i=1}^{n+1} \beta_{i-1}\Pi_{2i} \end{bmatrix}$$

Thus we reduce the system into two-state model,

$$CCW \stackrel{k^+}{\underset{k^-}{\rightleftarrows}} CW,$$

- where  $k^+ = \sum_{i=1}^{n+1} \alpha_{i-1} \Pi_{1i}$  and  $k^- = \sum_{i=1}^{n+1} \beta_{i-1} \Pi_{2i}$ . Here we note that  $k^\pm$  are functions of  $k_i, n, \alpha, \beta$  and Y. These parameters are reported in the experimental literature.
- Figure 6.1 illustrate the evolution of probabilities of CW and CCW obtained from the full and the reduced equations.
- 10 Example 2 (An enzyme inhibition model)
  - We consider an enzyme-substrate reaction system with a competitive inhibition

$$E + S \underset{k_2}{\overset{k_1}{\longleftrightarrow}} ES \xrightarrow{k_3} E + P, \quad E + I \underset{k_5}{\overset{k_4}{\longleftrightarrow}} EI, \tag{6.1}$$

where E, S, I and P denote enzyme, substrate, inhibitor and product, respectively. Let  $n_i(t), i = 1, ..., 6$  denote the number of molecules of E, S, ES, I, EI and P, respectively. We assume that the two reversible reactions  $E + S \longrightarrow ES, E + ES$ 

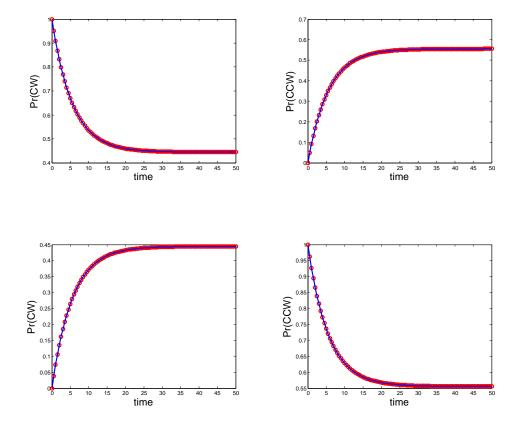


Fig. 6.1 Shown here are the time evolutions of the probability that the motor rotates clockwise (Pr(CW)=1) and counterclockwise (Pr(CCW)=1) with different initial conditions using  $k_1=2, k_{-1}=1, k_3=2, k_{-3}=1, \alpha_i=0.1, \beta_i=0.08, Y=100$ . In the upper two figures, the initial condition is that the motor is rotating clockwise with no Y bound. In the lower two figures, the initial condition is that the motor is rotating counterclockwise with no Y bound. Blue lines are generated by computing the full system  $(Pr(CW)=\sum Pr(CW_i), Pr(CCW)=\sum Pr(CCW_i))$ , whereas red circles are for the reduced system.

 $I \rightleftharpoons EI$  are much faster than the irreversible reaction  $ES \rightarrow E + P$ . After finding

$$A^f = \begin{bmatrix} 1 & 0 & 1 & 0 & 1 & 0 \\ 0 & 1 & 1 & 0 & 0 & 0 \\ 0 & 0 & 0 & 1 & 1 & 0 \\ 0 & 0 & 0 & 0 & 0 & 1 \end{bmatrix},$$

one can identify the slow variable

$$\tilde{n} = A^f n = (n_1 + n_3 + n_5, n_2 + n_3, n_4 + n_5, n_6)^T.$$

- Since the fast subsystem  $E + S \rightleftharpoons ES$ ,  $E + I \rightleftharpoons EI$  has a deficiency of zero and is weakly reversible, one can use the result by (Anderson & Kurtz 2011) for finding the equilibrium probability of the fast subsystem; For the convenience
- of computation, we assume that  $k_1 = k_2$  and  $k_3 = k_4$ . If the deterministic equilibrium values of E, S, ES, I and EI for
- the fast dynamics are denoted by  $c_1, c_2, c_3, c_4$  and  $c_5$ , respectively, one can find the only one solution

$$c_3 = \frac{\alpha_2(1 + \alpha_1 + \alpha_2 + \alpha_3 + \sqrt{4\alpha_1 + (1 - \alpha_1 + \alpha_2 + \alpha_3)^2})}{2(\alpha_2 + \alpha_3)},$$

$$c_4 = \frac{\alpha_3(1 + \alpha_1 + \alpha_2 + \alpha_3 + \sqrt{4\alpha_1 + (1 - \alpha_1 + \alpha_2 + \alpha_3)^2})}{2(\alpha_2 + \alpha_3)},$$

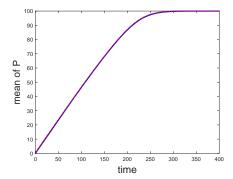
and

$$c_1 = \alpha_1 - c_3 - c_5, \ c_2 = \alpha_2 - c_3, \ c_4 = \alpha_3 - c_5,$$

where  $\alpha_1 = c_1 + c_3 + c_5$ ,  $\alpha_2 = c_2 + c_3$ , and  $\alpha_3 = c_4 + c_5$  are conserved quantities in the fast subsystem. Using the result of (Anderson *et al.* 2010), one finds the equilibrium probability of the fast subsystem as

$$p(n_1,\ldots,n_5) = M \prod_{i=1}^5 \frac{c_i^{n_i}}{n_i!}, n_i = 0, 1, 2, \ldots$$

- where M is the normalizing constant for  $\sum_{n} p(n) = 1$  and  $n_1, \dots, n_5$  satisfy the conserved quantities  $n_1 + n_3 + n_5$ ,
- $n_2 + n_3$  and  $n_4 + n_5$ . The following figure shows the simulation results for the slow variable  $\tilde{n}_4$  (the number of product molecules) obtained from the approximate algorithm and the exact algorithm.



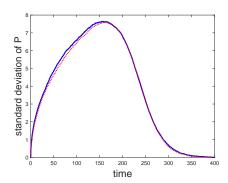


Fig. 6.2 Enzyme-substrate model with an inhibitor. Comparison of approximate stochastic simulation algorithm (red dotted) to exact stochastic simulation algorithm (blue solid). Evolution of means and standard deviations of numbers of the product P when the initial condition (E,S,ES,I,EI,P)=(5,100,0,5,0,0) and  $k_1=k_2=k_4=k_5=10,k_3=0.1$ . The results are based on 5000 realizations. Concerning the relative CPU time for one realization of the stochastic simulation, if the approximate algorithm takes 1 second, the exact algorithm takes about 3.6 seconds, when a quad-core machine with Windows 8.1 and MATLAB 2014 is used.

Example 3 (A model for the PFK system)

We consider a reaction network from a model of the PFK step in glycolysis (Othmer & Aldridge 1978)

$$A_1 + E_1 \xrightarrow{k_1} E_1 A_1 \xrightarrow{k_2} E_1 + A_2$$

$$A_1 + E_1^* \xrightarrow{k_3} E_1^* A_1 \xrightarrow{k_4} E_1^* + A_2$$

$$A_2 + E_2 \xrightarrow{k_5} E_2 A_2 \xrightarrow{k_6} E_2 + \text{ Product.}$$

Here  $A_1, A_2, E_1, E_1^*$  and  $E_2$  denote F6P, ADP, the low activity and activated forms of free PFK and the enzyme for the ADP sink reaction, respectively, and  $E_1A_1, E_1^*A_1$  and  $E_2A_2$  represent enzyme-substrate complexes.

If we assume three binding/unbinding reactions are much faster than others, there are two different fast subsystems  $C_1$  and  $C_2$  in the reaction network,

$$C_1: A_1 + E_1 \stackrel{k_1}{\underset{k_{-1}}{\longleftarrow}} E_1 A_1, A_1 + E_1^* \stackrel{k_3}{\underset{k_{-3}}{\longleftarrow}} E_1^* A_1$$

and

$$C_2: A_2 + E_2 \stackrel{k_5}{\underset{k_{-5}}{\longleftrightarrow}} E_2 A_2.$$

First we can find stationary distribution of  $C_2$  using the hypergeometric functions (McQuarrie 1967). Let initial numbers of  $A_2$  and  $E_2$  be  $a_0$  and  $b_0$ , respectively and define  $Q = \frac{k-1}{k_1}$ . If  $b_0 \ge a_0$ , then the stationary marginal distribution of  $A_2$  is given by

$$P_{A_2}(k) = D \frac{Q^k}{k!} \frac{(a_0 + c_0)(a_0 + c_0 - 1) \cdots (a_0 + c_0 - k + 1)}{(b_0 - a_0 + 1)(b_0 - a_0 + 2) \cdots (b_0 - a_0 + k)},$$

where  $k = 1, ..., a_0 + c_0$  and D is a normalization constant

Similarly, if  $a_0 > b_0$ , then the stationary marginal distribution of  $E_2$ 

$$P_{E_2}(k) = D \frac{Q^k}{k!} \frac{(b_0 + c_0)(b_0 + c_0 - 1) \cdots (b_0 + c_0 - k + 1)}{(a_0 - b_0 + 1)(a_0 - b_0 + 2) \cdots (a_0 - b_0 + k)},$$

where  $k = 1, ..., b_0 + c_0$ 

Since the fast subsystem  $C_1$  has a deficiency of zero and is weakly reversible, we can find the equilibrium probability similar to the enzyme inhibitor model; If we assume that  $k_1 = k_2$  and  $k_3 = k_4$  and the deterministic equilibrium values of  $A_1, E_1, E_1A_1, E_1^*, E_1^*A_1$  are denoted by  $c_i, i = 1, ..., 5$ , respectively, then we can find the equilibrium probability of the fast subsystem  $C_1$ 

$$p(n_1,\ldots,n_5) = M \prod_{i=1}^5 \frac{c_i^{n_i}}{n_i!}, n_i = 0, 1, 2, \ldots$$

where  $n_i$ , i=1,...,5 are the number of  $A_1$ ,  $E_1$ ,  $E_1A_1$ ,  $E_1^*$ ,  $E_1^*A_1$ , subject to the conserved quantities  $n_1+n_3+n_5$ ,  $n_2+n_3$ 

and  $n_4 + n_5$ , M is the normalizing constant for  $\sum_n p(n) = 1$  and  $n_1, \ldots, n_5$  satisfy the conserved quantities  $n_1 + n_3 + n_5$ ,

 $n_2 + n_3$  and  $n_4 + n_5$ .

$$c_{3} = \frac{\alpha_{2}(1 + \alpha_{1} + \alpha_{2} + \alpha_{3} + \sqrt{4\alpha_{1} + (1 - \alpha_{1} + \alpha_{2} + \alpha_{3})^{2}})}{2(\alpha_{2} + \alpha_{3})},$$

$$c_{4} = \frac{\alpha_{3}(1 + \alpha_{1} + \alpha_{2} + \alpha_{3} + \sqrt{4\alpha_{1} + (1 - \alpha_{1} + \alpha_{2} + \alpha_{3})^{2}})}{2(\alpha_{2} + \alpha_{3})},$$

$$c_{1} = \alpha_{1} - c_{3} - c_{5}, c_{2} = \alpha_{2} - c_{3}, c_{4} = \alpha_{3} - c_{5},$$

and  $\alpha_1=c_1+c_3+c_5, \alpha_2=c_2+c_3$  and  $\alpha_3=c_4+c_5$  are conserved quantities in the fast subsystem.

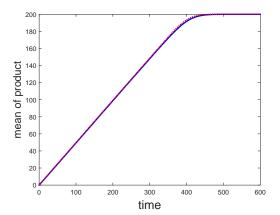
The following figure shows the simulation results for the number of product, which is a slow variable.

## 10 7 Conclusion

We developed a reduction method for stochastic biochemical reaction networks with coupled fast and slow reactions, and formulated an associated extension of the Gillespie method. The reduced equation for the time-dependent probability distribution on the slow time scale involves a projection in state space, and we show that the generator of the reduced system is also Markovian. We found that the transition rate for a reaction on the slow time scale is approximated by the expectation of the original transition rate conditional on the invariant distribution of the fast dynamics. Throughout the reduction the invariants of fast subsystems play a significant role, similar to what was found earlier in the analogous reduction of deterministic systems (Lee & Othmer 2009). When the stationary distribution of the fast dynamics can be computed, these can be used directly in a modified stochastic simulation algorithm. Several biological examples, including a model of motor behavior for a single flagellum, an enzyme-inhibitor model and a model for the PFK system, illustrate the numerical accuracy of the approximation for two lowest moments.

## 8 Appendix

- 8.1 The general case in Example 10
- When there are  $N_0$  molecules, there are  $N_0+1$  fast components and the transition matrix K is block tridiagonal, i.e.



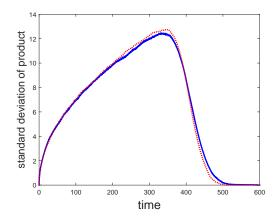


Fig. 6.3 A comparison of the approximate stochastic simulation algorithm (red dotted) to the exact stochastic simulation algorithm (blue solid) for the model of PFK reaction system. Evolution of means and standard deviations of numbers of the product when the initial condition  $(A_1, E_1, E_1A_1, E_1^*, E_1^*A_1, A_2, E_2, E_2A_2, P) = (100, 5, 0, 5, 0, 100, 5, 0, 0)$  and  $k_2 = k_4 = k_6 = 0.1, k_1 = k_{-1} = k_3 = k_{-3} = k_5 = k_{-5} = 10$ . The results are based on 5000 realizations. Concerning the relative CPU time for one realization of the stochastic simulation, if the approximate algorithm takes 1 second, the exact algorithm takes about 2.9 seconds, when a quad-core machine with Windows 8.1 and MATLAB 2014 is used.

where the fast blocks are given by

The slow off-diagonal blocks are given by

$$K_{1,2}^{s} = \begin{bmatrix} k_{5} \\ k_{4} & k_{5} \\ & \ddots & \ddots \\ & & \ddots & k_{5} \\ & & & k_{4} \end{bmatrix}_{(N_{0}+1)\times N_{0}}, K_{2,3}^{s} = \begin{bmatrix} 2k_{5} \\ 2k_{4} & 2k_{5} \\ & & \ddots & \ddots \\ & & & \ddots & k_{5} \\ & & & & \ddots & k_{5} \\ & & & & \ddots & k_{5} \\ & & & & & \ddots & k_{5} \\ & & & & & & \ddots & k_{5} \\ & & & & & & & & \\ & & & & & & \\ & & & & & \\ & & & & & & \\ & & & & & & \\ & & & & & & \\ & & & & & \\ & & & & & & \\ & & & & & & \\ & & & & & & \\ & & & & & & \\ & & & & & & \\ & & & & & & \\ & & & & & & \\ & & & & & & \\ & & & & & & \\ & & & & & \\ & & & & & & \\ & & & & & & \\ & & & & & & \\ & & & & & \\ & & & & & & \\ & & & & & & \\ & & & & & & \\ & & & & & & \\ & & & & & & \\ & & & & & & \\ & & & & & & \\ & & & & & & \\ & & & & & & \\ & & & & & \\ & & & & & & \\ & & & & & & \\ & & & & & & \\ & & & & & & \\ & & & & & & \\ & & & & & & \\ & & & & & & \\ & & & & & & \\ & & &$$

For the lower diagonal blocks,

$$K_{2,1}^{s} = \begin{bmatrix} N_{0}k_{6} & k_{3} & & & \\ & (N_{0}-1)k_{6} & 2k_{3} & & & \\ & & \ddots & \ddots & & \\ & & & k_{6} & N_{0}k_{3} \end{bmatrix}_{N_{0}\times(N_{0}+1)} K_{3,2}^{s} = \begin{bmatrix} (N_{0}-1)k_{6} & k_{3} & & & \\ & (N_{0}-2)k_{6} & 2k_{3} & & & \\ & & & \ddots & \ddots & \\ & & & & k_{6} & (N_{0}-1)k_{3} \end{bmatrix}_{(N_{0}-1)\times N_{0}},$$

 $K_{N_0+1,N_0}^s = \left[k_6 \ k_3\right]$ . Finally, the  $K_i^s$  along the diagonal are diagonal matrices of the same dimension as  $K_i^f$ , and the (j,j)-th entry of  $K_i^s$  is the negative sum of rates leaving j-th node of the i-th fast component.

In this case the transition rate is given by

$$\tilde{k}_{i,j}^s = L_i K_{i,j}^s \Pi_j.$$

- 4 8.2 Moment equations of the invariant distributions
- 5 The low-order moments of the distributions for the fast systems play a role in the QSS reduction in Section 4, and here we
- 6 consider the low-order moment equations.
- Theorem 17 Let r be the total number of the reactions in the system. Then the invariant (steady-state) distribution of
- 8 P(n,t), which we denote P(n), satisfies

$$\sum_{\ell=1}^{r} \mathcal{R}_{\ell}(n - \nu \mathcal{E}_{(\ell)} P(n - \nu \mathcal{E}_{(\ell)}) = \sum_{\ell=1}^{r} \mathcal{R}_{\ell}(n) P(n)$$
(8.1)

and and the first two moment equations lead to

$$E[\nu \mathcal{ER}(n)] = 0, \tag{8.2}$$

$$\sum_{i=1}^{r} \left[ \nu \mathcal{E}_{(i)} \otimes E[n\mathcal{R}_{i}(n)] + E[n\mathcal{R}_{i}(n)] \otimes \nu \mathcal{E}_{(i)} + \nu \mathcal{E}_{(i)} \otimes \nu \mathcal{E}_{(i)} E[\mathcal{R}_{i}(n)] \right] = 0.$$

14 Proof At the steady-state

12

15

$$\sum_{\ell=1}^{r} \mathcal{R}_{\ell}(n - \nu \mathcal{E}_{(\ell)}) P(n - \nu \mathcal{E}_{(\ell)}) = \sum_{\ell=1}^{r} \mathcal{R}_{\ell}(n) P(n)$$
(8.4)

By multiplying by n and summing over all the values of  $n \in \mathcal{L}(n_0)$ , we obtain

$$\sum_{n} \sum_{\ell=1}^{r} n \mathcal{R}_{\ell}(n - \nu \mathcal{E}_{(\ell)}) P(n - \nu \mathcal{E}_{(\ell)}) = \sum_{n} \sum_{\ell=1}^{r} n \mathcal{R}_{\ell}(n) P(n).$$

Using the transformation  $n - \nu \mathcal{E}_{(\ell)} \to n$  on the left side, we obtain

$$\sum_{n} \sum_{\ell=1}^{r} (n + \nu \mathcal{E}_{(\ell)}) \mathcal{R}_{\ell}(n) P(n) = \sum_{n} \sum_{\ell=1}^{r} n \mathcal{R}_{\ell}(n) P(n).$$

By subtracting the right side from the left one,

$$\sum_{\ell=1}^{r} \nu \mathcal{E}_{(\ell)} \sum_{n} \mathcal{R}_{\ell}(n) P(n) = \sum_{\ell=1}^{r} \nu \mathcal{E}_{(\ell)} E[\mathcal{R}_{\ell}(n)] = 0.$$

Thus we conclude that

$$\nu \mathcal{E}E[\mathcal{R}(n)] = 0.$$

If the deficiency  $\delta \equiv \rho(\mathcal{E}) - \rho(\nu \mathcal{E})$  is zero, then  $E[\mathcal{R}(n)]$  is a cycle in the graph (Othmer 1979).

At the next order we multiply equation (8.4) by a tensor product  $n \otimes n$  and sum over n. Then by a similar argument, we obtain

$$\sum_{i=1}^{r} \left[ \nu \mathcal{E}_{(i)} \otimes \sum_{n} n \mathcal{R}_{i}(n) p(n) + \sum_{n} n \mathcal{R}_{i}(n) p(n) \otimes \nu \mathcal{E}_{(i)} + \nu \mathcal{E}_{(i)} \otimes \nu \mathcal{E}_{(i)} \sum_{n} \mathcal{R}_{i}(n) p(n) \right]$$

$$= \sum_{i=1}^{r} \left[ \nu \mathcal{E}_{(i)} \otimes E[n \mathcal{R}_{i}(n)] + E[n \mathcal{R}_{i}(n)] \otimes \nu \mathcal{E}_{(i)} + \nu \mathcal{E}_{(i)} \otimes \nu \mathcal{E}_{(i)} E[\mathcal{R}_{i}(n)] \right]$$

$$= 0.$$

If  $\delta=0$ , the two lowest moment equations can be simplified to

$$E[\mathcal{R}(n)] = 0 \tag{8.5}$$

$$\sum_{i=1}^{r} \left[ \nu \mathcal{E}_{(i)} \otimes E[n\mathcal{R}_i(n)] + E[n\mathcal{R}_i(n)] \otimes \nu \mathcal{E}_{(i)} \right] = 0.$$
 (8.6)

When all reactions are linear the problem is much simpler, and the evolution equations for the first and second moments can be written *explicitly in terms of those moments* (Gadgil *et al.* 2005).

As a consequence of Theorem 17, similar equations can be obtained for the quasi-steady-state of the probability distribution for the fast subsystem in a two-time scale stochastic network. We first define the expectation of a function f(n) over a discrete reaction simplex  $\mathcal{L}_f$  for the fast subsystem as follows.

$$E_{\mathcal{L}_f}[f(n)] \equiv \sum_{n \in \mathcal{L}_f} f(n)p(n).$$

Corollary 18 Let  $r_f$  be the total number of fast reactions. Then at the steady-state of the fast subsystem, the governing equation is given by

$$\sum_{i=1}^{r_f} \mathcal{R}_i^f(n - \nu \mathcal{E}_{(i)}^f) P(n - \nu \mathcal{E}_{(i)}^f) = \sum_{i=1}^{r_f} \mathcal{R}_i^f(n) P(n)$$
 (8.7)

and for each discrete reaction simplex  $\mathcal{L}_f$ ,

$$E_{\mathcal{L}_f}[\mathcal{R}^f(n)] = 0, (8.8)$$

$$\sum_{i=1}^{r_f} \left[ \nu \mathcal{E}_{(i)}^f \otimes E_{\mathcal{L}_f}[n \mathcal{R}_i^f(n)] + E_{\mathcal{L}_f}[n \mathcal{R}_i^f(n)] \otimes \nu \mathcal{E}_{(i)}^f \right] = 0.$$
 (8.9)

Proof The 'state-wise' form of the master equation (3.1) can be written

$$\frac{d}{dt}P(n,t) = \sum_{\ell} \frac{1}{\epsilon} \left[ \mathcal{R}_{\ell}^{f}(n - \nu \mathcal{E}_{(\ell)}^{f}) \cdot P(n - \nu \mathcal{E}_{(\ell)}^{f}, t) - \mathcal{R}_{\ell}^{f}(n) \cdot P(n, t) \right] 
+ \sum_{k} \left[ \mathcal{R}_{k}^{s}(n - \nu \mathcal{E}_{(k)}^{s}) \cdot P(n - \nu \mathcal{E}_{(k)}^{s}, t) - \mathcal{R}_{k}^{s}(n) \cdot P(n, t) \right],$$
(8.10)

where  $\mathcal{R}^f$  and  $\mathcal{R}^s$  are the transition rates of fast and slow reactions, respectively and  $\mathcal{E}^f$  and  $\mathcal{E}^s$  are incidence matrices for fast and slow reactions, respectively.

The reader can show that the presence of inputs or outputs of the form given in Table 1 does not alter the deficiency.

In the previous theorem, substitute  $\mathcal{E}^f$ ,  $\mathcal{R}^f$  and  $E_{\mathcal{L}_f}[\cdot]$  into  $\mathcal{E}$ ,  $\mathcal{R}$  and  $E[\cdot]$  and use the full rank assumption on  $\nu \mathcal{E}^f$ .

#### References

- Anderson, D. F., Craciun, G., & Kurtz, T. G. (2010) Product-form stationary distributions for deficiency zero chemical reaction
   networks. Bull. Math. Biol. 72:1947–1970
- Anderson, D. F. & Kurtz, T. G. (2011) Continuous time markov chain models for chemical reaction networks In: *Design and analysis of biomolecular circuits* pp. 3–42 Springer
- Aris, R. (1965) Prolegomena to the rational analysis of chemical reactions. Arch. Rat. Mech. Anal. 19 (2):81–99
- Boucherie, R. J. & Dijk, N. M. V. (1991) Product forms for queueing networks with state-dependent multiple job transitions.

  Advances in Applied Probability, :152–187
- Bundschuh, R., Hayot, F., & Jayaprakash, C. (2003) Fluctuations and slow variables in genetic networks. *Biophy. J.* 84:1606
   Campbell, S. L. & Meyer, C. P. (1991) *Generalized Inverses of Linear Transformations* Dover
- Cao, Y., Gillespie, D. T., & Petzold, L. R. (2005) The slow-scale stochastic simulation algorithm. *J. Chem. Phys.* **122**:014116– Chen, W. K. (1971) *Applied Graph Theory* Amsterdam: North-Holland
- Chevalier, M. W. & El-Samad, H. (2009) A rigorous framework for multiscale simulation of stochastic cellular networks. *The Journal of Chemical Physics*. **131** (5):054102–
- Cotter, Simon. (2015) Constrained Approximation of Effective Generators for Multiscale Stochastic Reaction Networks and Application to Conditioned Path Sampling. *arXiv* preprint arXiv:1506.02446.
- Deuflhard, P., Huisinga, W., Jahnke, T., & Wulkow, M. (2008) Adaptive discrete galerkin methods applied to the chemical master equation. *SIAM J. SCI. COMPUT.* **30** (6):2990–3011
- E, W., Liu, D., & Vanden-Eijnden, E. (2005) Nested stochastic simulation algorithm for chemical kinetic systems with disparate rates. *J. Chem. Phys.* **123**:194107
- Gadgil, C., Lee, C. H., & Othmer, H. G. (2005) A stochastic analysis of first-order reaction networks. Bull. Math. Biol. 67:901–
   946
- <sup>24</sup> Gillespie, D. T. (2007) Stochastic simulation of chemical kinetics. *Annu. Rev. Phys. Chem.* **58**:35–55
- Goutsias, J. (2005) Quasiequilibrium approximation of fast reaction kinetics in stochastic biochemical systems. *J. Chem. Phys.* **122**:184102–
- Goutsias, J. & Jenkinson, G. (2013) Markovian dynamics on complex reaction networks. *Physics Reports*, **529**:199–264
- Haseltine, E. L. & Rawlings, J. B. (2002) Approximate simulation of coupled fast and slow reactions for stochastic chemical
   kinetics. *Journal of Chemica Physics*, 117 (15):6959–6969
- Hellander, A. & Lötstedt, P. (2007) Hybrid method for the chemical master equation. *Journal of Computational Physics*, **227**:100–122
- Horn, F. & Jackson, R. (1972) General mass action kinetics. Arch. Rat. Mech. Anal. 48:81
- Hu, J., Kang, H.-W., & Othmer, H. G. (2013) Stochastic analysis of reaction-diffusion processes. *Bulletin of Mathematical Biology*. :1–41
- Huang, C. & Liu, D. (2014) Strong convergence and speed up of nested stochastic simulation algorithm. Commun. Comput.
   Phys. 15 (4):1207–1236
- Jahnke, T. & Huisinga, W. (2007) Solving the chemical master equation for monomolecular reaction systems analytically. *J. Math. Biol.* **54**:1–26
- Janssen, J. A. M. (1989a) The elimination of fast variables in complex chemical reactions. II.. J. Stat. Phys. 57:171–186
- Janssen, J. A. M. (1989b) The elimination of fast variables in complex chemical reactions. III. mesoscopic level(irreducible case). *J. Stat. Phys.* **57**:187–198
- Kato, T. (1966) Perturbation Theory for Linear Operators. Springer-Verlag,
- Kazeev, V., Khammash, M., Nip, M., & Schwab, C. (2014) Direct solution of the chemical master equation using quantized tensor trains. *PLoS Comput Biol*, :e1003359
- Kim, J. K., Josic, K., & Bennett, M. R. (2014) The validity of quasi-steady-state approximations in discrete stochastic simulations. *Biophysical Journal*, **107**:783–793
- Lee, C. H. & Lui, R. (2009) A reduction method for multiple time scale stochastic reaction networks. *J Math Chem*, **46**:1292–1321
- Lee, C. H. & Othmer, H. G. (2009) A multi-time-scale analysis of chemical reaction networks: I. Deterministic systems. *Journal of Mathematical Biology,* **60** (3):387–450
- Mastny, E. A., Haseltine, E. L., & Rawlings, J. B. (2007) Two classes of quasi-steady-state model reductions for stochastic kinetics. *The Journal of Chemical Physics*, **127** (9):094106–
- McQuarrie, D. A. (1967) Stochastic approach to chemical kinetics. J Applied Probability, 4 (3):413–478

- Mélykúti, B., Hespanha, J. P., & Khammash, M. (2014) Equilibrium distributions of simple biochemical reaction systems for time-scale separation in stochastic reaction networks. *Journal of The Royal Society Interface*, **11** (97)
- Menz, S., Latorre, J. C., Schutte, C., & Huisinga, W. (2012) Hybrid stochastic-deterministic solution of the chemical master equation. *Multiscal Model Simul.* 10 (4):1232–1262
- 5 Norris, J. R. (1998) Markov chains. University of Cambridge
- Othmer, H. G. (1976) Nonuniqueness of equilibria in closed reacting systems. Chemical engineering science, 31:993–1003
- 7 Othmer, H. G. (1979) A graph-theoretic analysis of chemical reaction networks Lecture Notes, Rutgers University available at http://math.umn.edu/~othmer/graphrt.pdf
- 9 Othmer, H. G. (2005) Analysis of complex reaction networks Lecture Notes, University of Minnesota
- Othmer, H. G. & Aldridge, J. A. (1978) The effects of cell density and metabolite flux on cellular dynamics. *J. Math. Biol.* 5:169–200
- Peles, S., Munsky, B., & Khammash, M. (2006) Reduction and solution of the chemical master equation using time scale separation and finite state projection. *J. Chem. Phys.* **125**:204104–
- Rao, C. V. & Arkin, A. P. (2003) Stochastic chemical kinetics and the quasi-steady state assumption: Application to the gillespie algorithm. *J. Chem. Phys.* **118** (11):4999–5010
- Salis, H. & Kaznessis, Y. (2005) Accurate hybrid stochastic simulation of a system of coupled chemical or biochemical reactions. *J. Chem. Phys.*
- Schnell, S. & Turner, T. (2004) Reaction kinetics in intracellular environments with macromolecular crowding: simulations and rate laws. *Progress in biophysics and molecular biology,* **85** (2):235–260
- Smith, S., Cianci, C., & Grima, R. (2015) Model reduction for stochastic chemical systems with abundant species. *arXiv* preprint arXiv:1510.03172.
- Srivastava, R., Haseltine, E. L., Mastny, E., & Rawlings, J. B. (2011) The stochastic quasi-steady-state assumption: reducing the model but not the noise. *The Journal of Chemical Physics*, **134** (15):154109
- Thomas, P., Straube, A. V., & Grima, R. (2011) Communication: Limitations of the stochastic quasi-steady-state approximation in open biochemical reaction networks. *The Journal of chemical physics,* **135** (18):181103
- Wilhelm, T. (2009) The smallest chemical reaction system with bistability. BMC systems biology, 3 (1):90